Evaluation of Game-Theme Based Instructional Modules for Data Structure Concepts

Sarika Rajeev* American University, Washington, DC, 20016, USA

Sharad Sharma[†] Bowie State University, Bowie, MD, 20715, USA

Abstract

Motivation plays a key role in effective learning but motivation needs to be sustained through feedback responses, reflection, and active involvement in order for learning to take place. This work focuses on incorporating active methods of teaching such as game-based learning and simulation-based Game theme-based instructional (GTI) modules learning. produce better results than traditional learning techniques because it increases motivation and engagement of students as they learn interactively. This work is aimed at assessing the motivation and engagement of undergraduate students for GTI modules in introductory data structure courses. This paper discusses the design, implementation, and evaluation of a GTI module to teach the linked list and binary tree data structure. For the design and development of GTI modules, we have incorporated FDF (four-dimensional framework) and constructive approach for learning. The GTI modules were evaluated based on the five components of the Science Motivation Questionnaire II (SMQII). We have also performed an ANOVA test for evaluating the motivation based on familiarity with other virtual reality games and the t-test for evaluating the motivation of students when they use GTI modules as a learning tool. The results of the evaluation of GTI modules shows that instructional modules can efficiently promote learning by encouraging the students' participation.

1 Introduction

With the fast development of computer science and technology, computer games have become one of the integral parts of modern way of life, especially for youngsters. Research studies have conveyed that educational games are motivating, engaging and provide a reliable learning context. The various studies reveal that undergraduate computer science students, using the traditional method of teaching, are not producing better learning outcomes. So, there is a consistent decline in the number of students choosing computer science courses at the undergraduate level [10-11]. Due to the expansion of the educational transform, game theme-based learning methodology has become one of the current research focuses.

The educational technologist wants to exploit digital/computer games to create software which can be used for learning purposes. Many researchers suggest that when the learner is actively engaged in the learning process, then it is beneficial to the learning outcomes. The engagement with learning promotes exploration, and conversely, exploration promotes engagement with learning [18].

There is a need to change the traditional passive method of teaching to an active method of teaching such as game and simulation-based learning. Many students choose to use unethical means (cheating, plagiarism, collaboration on assignments) to get a good grade. So, we need to provide a better learning environment by increasing the student's motivation towards learning. The game theme-based instructional (GTI) modules prepare the learners to think critically, and the students can adopt new challenges of the relevant knowledge. Many researches indicate that students are more tempted towards unethical means in education because of a few reasons, which includes: (1) excess workload, (2) trying to get a good grade at any cost (3) introduction to new concepts, and (4) time pressure placed upon students [1, 6]. This paper presents a novel and exciting methodology of learning which includes ethics in future education by motivating the students towards learning. Game theme-based learning helps to improve the problem-solving skills of students and produce better learning outcomes [16, 21]. We had designed and developed GTI modules to teach the linked list and binary tree data structure. Sharma [19. 20, 22], indicates that GTI modules help the students to have a better understanding of concepts by engaging them more towards learning. Woods [25], states that the simulation element of games has educational potential. Squire [24], mentioned that the games have educational potential regarding both subjective and social perspectives.

We have used a proven four-dimensional framework [7] to assess the perceived learning outcomes and effectiveness of GTI modules. The first dimension of the framework emphasizes on "context" of learning. The educational benefits that the students receive in one context may differ from another context. So, the context is an essential factor to consider during the design and development of GTI modules. The context for learning depends on both the micro-level and macro-level factors. The micro-level factors include (1) access to equipment, (2) technical support, and (3) availability of specific resources. The macro-level factors for GTI modules include (1)

^{*}Department of Computer Science. E-mail: rajeev@american.edu,

[†]Department of Computer Science. E-mail: ssharma@bowiestate.edu.

historical, (2) political and, (3) economical. The context for GTI modules is classroom-based or lab-based. However, it is not limited to use in classrooms; the students can use the GTI modules for self-study.

The second dimension of the framework focuses on the attributes of learning, such as the learner's background, age, learning style, and preferences. For the GTI modules, the learners are undergraduate and graduate students of the computer science department. The age of learners (users of GTI modules) should be between 18 to 26 years. Many studies indicate that the adolescent spends more time with software games than an adult [3]. We have developed GTI modules to motivate young learners towards learning and nurturing them into an intellectual adult. The third dimension of the framework emphasizes the approach of learning. The GTI modules are designed using the constructive approach of learning. The learning process is fair and unbiased when the students construct their knowledge through experience with GTI modules. The fourth dimension of the framework emphasizes the internal representation of the GTI modules. The GTI module is highly interactive and non-immersive. The students' hesitation (shyness) to ask their queries to a real instructor is a major cause of poor learning outcomes and student's unethical approach to learning. We have included a virtual instructor (Figure 1) in the GTI modules which help the students during gameplay.

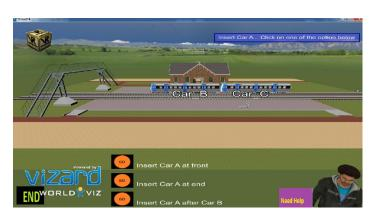


Figure 1: Virtual instructor in GTI module for teaching linked list

We have evaluated GTI modules using Science Motivation Questionnaire II (SMQII). SMQII is a questionnaire to find the motivation of students. It has five components which include: (1) Intrinsic motivation, (2) Self-determination, (3) Selfefficacy, (4) Career motivation and, (5) Grade motivation. The results of the user study indicate that the students get motivated towards learning and produce better learning outcomes.

3 Related Work

2.1 Motivation and Enthusiasm in Education

Recent studies show that the idea which states that, "there is

no relation between emotion and learning," becomes obsolete [4, 8]. According to Damasio [4], emotions not only determine the intelligence but also provide a means to intelligence. According to Goleman [8], if the students are angry, uneasy or distressed, then they will not learn efficiently. So, for better learning outcomes it is necessary to evaluate the motivation and enthusiasm of the learners. Using a self-report approach, we can evaluate the motivation and enthusiasm of students for a specific teaching methodology. Del Soldato [23] introduced a motivational modeler and a motivational planner to measure the level of motivation when students used a traditional intelligent tutoring system for learning new concepts.

De Vincente [5] states that motivation is an essential aspect of the educational software, and it can be analyzed by using a method named 'motivational diagnosis.' Matsubara and Nagamachi [14], state about instructional planning to increase The likeability is considered as a factor of motivation. motivation. According to Keller [12], it is not always possible that if the instruction (traditional lecture by the instructor) is of good quality, then it will motivate the students. There are many pieces of research have been done to deal with motivation [5, 14, 23]. Vincente and Pain [5] presented an empirical study, which showed a significant amount of knowledge related to the motivational diagnosis. As per Nicholls [15], maintaining the optimum motivation in all learners leads to quality and equality in intellectual development.

In AI and educational research, the pupil's motivation is virtually unexplored. In the traditional method of teaching teachers or instructors get cues from the students through a different communication medium such as posture and facial expression. However, many of these cues are unrelated which makes it challenging to evaluate the motivation of students. Vincente and Pain [5] designed a study in which an instructor is asked to conclude pupils' motivational state. For this study, they used the prerecording of students' interaction with the system. The researchers concluded that the evaluation of motivation would be easier if they use the video recording of the students' interaction [5]. The duration of time the students spend with the software is also noteworthy to evaluate the motivation.

2.2 A Constructive Approach to Learning

Constructivism refers to the belief that the learners construct knowledge for themselves via interaction. Constructivists focus more on an understanding of knowledge through experience and less on verifying the concept [17]. The learners are the devoted creator of their knowledge based on the previous idea and new experience. Constructivists believe that the learners are not an empty container to be filled with loads of knowledge; instead, they can make the meaning of the knowledge. The consequence of the theory is twofold.

- 1. Learners in thinking mode for learning.
- 2. Learners know that it's not related to their experience.

The constructivist theory appears in response to behaviorism and cognitivism. Researchers believe that a human is not a robot so, he could not be programmed [9]. Constructivists assert that the human brain plays an active role in learning. In other words, the learners are much more actively involved than teachers or peers to learn or understand a particular concept. Constructivism refers to both learning theory and epistemology [17]. Regarding learning theory, the constructivists suggest that learners construct meaning. In epistemology, constructivists suggest that knowledge is constructed through discussion or interaction with peers.

In constructivism, students construct and reconstruct the concept with an attempt to match with the experience. The new concept is matched with the student's prior knowledge, preconception, and misconception. If the new material is consistent, then it is considered to be learned, and if it is contradictory, then it is considered as "it cannot be learned." Per the principles of constructive alignment, as described by Biggs and Tang [2], the assessment tasks and the learning activities are directly related to the learning outcomes of the students.

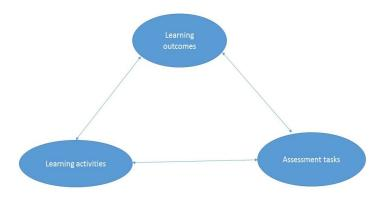


Figure 2: Constructive alignment (Biggs and Tang, 2007) [2]

3 Experimental Design of GTI Modules

This section discusses a brief overview of the activity system and four-dimensional framework, which we have used to design the GTI modules.

3.1 Activity System for GTI Modules

According to Kuutti [13], activity is a form which leads to an object. Various activities are distinguished from each other based on their objects. We have incorporated a primary individual activity system, in our proposed GTI modules. We have utilized the Kuutti's activity system [12] in GTI modules as follows:

1. Tool: GTI modules have a non-immersive 3D-interface. It has a high level of interactivity. In GTI modules users can interact with the virtual instructor to clarify the concepts.

2. Subject: Undergraduate students from the computer science department who have taken introductory programming courses.

3. Object: The objective of GTI modules is to clarify the concept (binary tree and linked list). We want to motivate and

engage the students in learning linked lists and binary tree concepts.

4. Rules: We have utilized a constructive approach to learning, in GTI modules. The students construct their knowledge using a gaming metaphor. We have used Bloom's taxonomy in the design of GTI modules.

5. Community: Our proposed GTI modules do not support group study.

6. Division of labor: We have designed GTI modules to be used in the classroom or computer lab. However, students can use GTI modules at their home during leisure time.

3.2 Framework for the Evaluation of GTI Module

We have used a proven framework for finding the effectiveness of GTI modules. The first dimension of the framework focuses on the context where the learning takes place. We want to use GTI modules as a supplement in classroom-based learning. The context for GTI modules is undergraduate classes of computer science. We need limited technical support to use the GTI modules. We also considered the macro-level factors of the context, such as (1) Historical, (2) Political and, (3) Economical. The instructors/tutors must have a specific background such as (1) minimal technical knowledge of computer usage and (2) familiar with virtual reality games. We have developed the GTI modules for classroom-based context, but the use of GTI modules is not limited to the classroom. This educational software tool (GTI module) is platform-independent. So, this software (GTI module) can be used outside the classroom. In other words, the GTI modules are outdoor accessible and; are not limited to classroom or computer lab

The second dimension of the framework, which we have used to identify the effectiveness of the GTI module, focuses on the attributes of learners. From the phrase "learner's specification," the first question that arises in our mind is: Who is the learner? Before designing or developing the GTI modules (educational software), we need to clarify the target audience or users of the GTI modules. The users or learners of GTI modules are undergraduate students from the computer science department. However, the GTI modules can be used in graduate classes of introductory programming. GTI modules do not support group study. The GTI modules are aimed to support individual learners only. According to Provenzo [15], children and adolescents are more fascinated by games. We developed GTI modules for an adolescent of ages 18 years to 26 years. The background and the learning history of the students is also an important factor which affects the effectiveness of GTI modules. The GTI modules support the students of different learning backgrounds/style. There is the various level of games in each GTI modules (binary trees or linked list). The students can choose the game according to their preference and learning style. There is a range of differential learners. The game themebased instructional module is basically for college students, but this tool can be used by others who want to learn programming concepts (binary trees and linked list) in an informal setting.

The third dimension of the framework focuses on pedagogic

consideration. We need to decide the pedagogic models and approaches to learning before we design the GTI modules. The game theme-based instructional modules are developed with constructive theory in mind. The constructive learning theory states that learners construct knowledge by experiencing it in the real world. When the undergraduate students of the computer science department use GTI modules for learning the concepts of binary trees and linked lists; they interact with the game theme-based instructional module and learn through their experience with the gaming metaphor. The learning activities of GTI modules emphasis on the clarification of the concepts of binary trees/linked list and to produce better learning outcomes. The learning activities include: (1) Interacting with the virtual instructor, (2) Navigating through the GTI modules and, (3) Playing the games of GTI modules. We have used briefing/nonbriefing to reinforce learning outcomes.

The fourth dimension of the framework emphasizes the mode of representation or tool for use. Undeniably, this dimension focuses on the processes of learning. This dimension considers models, approaches, and theories to support learning. GTI modules use a medium level of fidelity based upon the use of non-immersive 3D interfaces. The game theme-based instructional modules have a high level of interactivity. GTI modules have buttons through which the learners interact with the virtual environment. Students or learners use mouse clicks and keyboard commands for interacting with the GTI modules. The way the students can interact with the GTI modules are listed as follows:

1. Students can ask for help using the buttons. They can go to the main menu and switch to another game anytime.

2. During gameplay, if the students need to learn about the dedicated concept, then the students can end game ask the virtual instructor (using mouse and keyboard command) for a better understanding of the concepts they want to learn.

3. Students can skip the tutorial if they are already familiar with the concept and directly move to the game of their choice.

4. Students can also answer the popped-up questions during gameplay. These questions are rewarding, and there is a scoreboard that displays the student's score. So, the students can evaluate themselves while learning.

The learning activities and outcomes are achieved partly by playing games and partly by interacting with the virtual instructor. The GTI modules use a medium level of realism regarding the 3D non-immersive virtual environment and 3D model of virtual instructors. The GTI modules can be easily converted into an immersive virtual environment having a high level of realism using virtual reality hardware devices such as Oculus Rift.

4 GTI Implementation

The GTI modules were implemented in two phases, such as: (1) We created the 3D-models using 3d-max and sketch-up. (2) We exported the 3D models in Vizard and added game mechanics using Python.

4.1 Implementation of the Linked List and Binary Tree Module

In GTI modules, the user is greeted with a brief overview of the concepts related to the linked list/binary trees. A 3D avatar of the virtual tutor explains the basic concepts related to a linked list/binary tree in brief. Users are guided on the screen to proceed to the next steps. The students can press the "enter key" to go to the next screen. There is a real-life example of the train to show the linked list. Students can add cars to the trains and construct their knowledge of how to create a linked list. We also implemented a real-world example of the circular linked list by creating a group of a woman standing in a circle. As shown in Figure 3, all-women held each other's hand; students can visualize there is no null pointer (defined end) and can construct their knowledge about the difference in a linked list and circular linked list. We have used assorted interface elements to make the linked list/binary tree modules more attractive.



Figure 3: A real-life example of a circular linked list

The games of GTI modules are rewarding so; the students get some idea of his/her learning progress. The award system of GTI modules can motivate the students towards learning. There is a steady virtual instructor in the GTI modules who support the learners to navigate through the GTI modules and provide help in the understanding of definition and example of the binary tree and linked list. The virtual instructor aimed to support the learning of various concepts of binary trees and linked list. The students can ask for help anytime from the virtual instructor. We have included a high-level view of gameplay by adding a pseudo-code on the screen. Students can visualize the programming concept while they use the GTI modules (Figure 4).

4.2 GUI for a Linked List and Binary Tree Modules

The GUI for gameplay in the GTI module to teach linked list is given in Figure 5. We have utilized the following GUI to make our modules more appealing:

• Buttons: We have used a range of buttons to make the gameplay more revealing, such that (1) GO button, (2) Help button, (3) Next button and (4) End button. We have used the




Figure 4: In-order traversal of binary tree

"GO button" for choosing between given options. The "help" button is used for clarifying the queries of the users. We have added the "help" button to make the GTI modules more usable. We have exploited the "Next" button to go on the next screen and; the "End" button to end the gameplay and move onto the main menu page/screen.

• Boxes: We have incorporated boxes (VR logo) to shows the linked list/binary tree module is virtual reality-based gameplay.

• 3D-models: We have exploited 3D-models to make the linked list and binary tree modules more appealing. We have created the 3D models using 3D max and SketchUp and imported these models in Vizard. We have also used in-built avatars of vizard to make the gameplay more likable.

• Text: We have incorporated various "text boxes" to make the GTI modules more informative. The "text boxes" make the GTI modules more usable as the user can take help from the "text." The users also receive a compliment using the text boxes such as: "good job" and "congratulation."

• Scoreboard: There is a scoreboard incorporated in the gameplay to display the score of the users. When the users complete an activity or challenge, then the score is incremented by "50" points, and the scoreboard displays the score of the candidate.

• Images of pseudo-code: The pseudocode of the linked list is displayed on the screen. The goal is to provide the learners with a high-level view of the fundamentals of the linked list. The GTI modules should motivate and engage the students in learning linked list concepts.

5 Evaluation and Results

Our primary goal of this research is to provide a better learning environment by increasing the motivation of the students toward learning. 57 college students (42 undergraduate and 15 graduate students) helped us in evaluating the GTI modules in the spring semester. We demonstrated the technique to use the GTI modules to the students before the evaluation process. Then the students played with the module and completed a post-survey. The survey questions were based on the SMQII questionnaire. The survey contained five questions each for each of the five components of SMQII.

5.1 Statistical Analysis of Motivation Using T-Test

For the statistical analysis of motivation towards learning (the concepts of the binary tree and linked list) with the GTI modules, we have integrated the T-test. We have collected the data using pre- and post-survey from introductory programming classes. We compare the data collected from pre- and post-survey using the t-test. We have used a five-point Likert scale ranging from "strongly agree" to "strongly disagree". Table 1 shows the mean value of motivation of students (for both the pre- and post-survey in the learning of binary tree and linked list concepts. We have analyzed the collected data (Table 2) using t-test with the hypothesis.

H1: There is a significant difference between the motivation of students when they use the GTI module to learn the binary tree and linked list.

We have tested our hypothesis is true using the null hypothesis H0.



Figure 5: Assorted interface elements of GTI modules to teach linked list

Table 1: Mean value of motivation to learn in pre-and post-surve	vation to learn in pre-and post-survey
--	--

Motivation	Pre-survey	Post-survey
The Linked list and binary tree concepts I learn are relevant to my life.	2.65	3.40
Learning Linked list and binary tree concept is interesting.	2.61	3.59
I am curious about the applications of the Linked list and binary tree concept.	2.39	3.55
I enjoy learning Linked list and binary tree concept.	2.58	3.51
I am confident I will do well on the Linked list & binary tree concept tests.	2.52	3.63
I am confident I will do well on labs and projects based on the Linked list and binary tree concept.	2.42	3.56
I believe I can master knowledge and skills based on the Linked list and binary tree concept.	2.19	3.69
I am sure I can understand the Linked list and binary tree concept.	2.10	3.63
I use strategies to learn Linked list and binary tree concept well.	2.45	3.46
I spend a lot of time learning Linked list and binary tree concept.	2.58	3.41
I prepare well for Linked list and binary tree concept tests and labs.	2.55	3.41
I study hard to learn the Linked list and binary tree concept.	2.35	3.44
Getting a good grade is important to me.	1.43	4.28
I think about the grade I will get.	1.57	4.22
Scoring high on tests and labs matters to me.	1.37	4.31
Knowing the concepts in depth will give me a career advantage.	1.73	3.85
I will use problem-solving skills in my career.	1.33	3.85

H0: There is no significant difference between the motivation of students in pre-and post-survey.

The result of the above t-test for motivation to learn binary tree and the linked list is summarized in Table 2. The total number of items that we need to compare using the T-test was 17. Table 2 illustrates the mean values of the motivation to learn the binary tree and linked list for each of the groups (pre-and post-survey). The mean value of motivation to learn in post-survey was 3.69 whereas the mean value of motivation to learn in pre-survey was 2.16.

Additionally, it includes the respective results of the variances of both pre- and post-survey based on motivation to learn the linked list and binary tree. The result involves the degree of freedom, the T values and the critical value of the t-tests. Results show that the degree of freedom (df) for the t-test is 27, t-value (t Stat) is 11.0349 and the critical value (t Critical two-tail) is 2.051831. The results of the t-test for the motivation

have shown that the t-value (11.0349) is greater than the critical value (2.051831). Additionally, the p-value (1.65E-11) of the t-test is lesser than the hypothesized p-value (0.05). So, we can reject the null hypothesis and we accept the alternate hypothesis such that there is a significant difference in motivation to learn when we use the GTI module for learning binary trees and linked lists.

5.2 Statistical Analysis of Motivation Using ANOVA Test

For the quantitative analysis of the data collected from the user study, we divided the student's data into three categories (expert, intermediate and novice user) based on the familiarity of the students with the software games. We randomly took 16 students from each category of students for ANOVA analysis. We did an ANOVA analysis of the data for the three categories of students. We have done the ANOVA test for all the five types of motivation individually.

	post-survey	pre-survey		
Mean	3.692804	2.165908		
Variance	0.094652	0.230832		
Observations	17	17		
Hypothesized Mean Difference	0			
Df	27			
t Stat	11.03492			
P(T<=t) one-tail	8.24E-12			
t Critical one-tail	1.703288			
$P(T \le t)$ two-tail	1.65E-11			
t Critical two-tail	2.051831			

Table 2: t-Test: Two-sample assuming unequal variances

We did the ANOVA test for the "Intrinsic Motivation" of the students after interaction with GTI modules based on the hypothesis (H2).

• H2: the students who had more exposure to other virtual reality games are more intrinsically motivated after interacting with GTI modules.

The results of the ANOVA test show that the difference was statistically not significant (p = 0.08 > 0.05). So, the results do not support our hypothesis, which greater familiarity with software games results in more intrinsic motivation. The graph (Figure 6) shows that the mean value for all three categories of students range from 60.3% to 78.75%. The error bar on bar graphs shows the intrinsic motivation with a 95% confidence level. So, most of the students (mean value 66.88%) got intrinsically motivated toward learning when they use GTI modules for learning.

We performed the ANOVA test for the "self-efficacy" of the students after interaction with GTI modules based on the hypothesis.

• H3: the students who had more exposure to other virtual reality games have more self-efficacy than the students having less exposure to VR games, after interacting with GTI modules.

The results of the ANOVA test show that the difference was

statistically significant (p = 0.02 < 0.05). So, the results support our hypothesis, in which greater familiarity with software games results in more self-efficacy.

The graph (Figure. 7) shows that the mean value for all three categories of students' ranges from 62.19% to 84.69%. The error bar on bar graphs shows the mean values self-efficacy with a 95% confidence level. So, most of the students (mean value 70.64%) have improved self-efficacy toward learning when they use GTI modules for learning

We did the ANOVA test for the "self-determination" of the students after interaction with GTI modules based on the following hypothesis.

• H4: the students had more exposure to other virtual reality games have more self-determination after interacting with GTI modules.

The results of the ANOVA test show that the difference was statistically not significant (p = 0.07 > 0.05). So, the results do not support our hypothesis, which greater familiarity with software games results in more self-determination.

The graph (Figure. 8) shows that the mean value for all three categories of students range from 60% to 79.6%. So, most of the students (mean value 67.29%) got self-determination toward learning when they used GTI modules for learning.

We did the ANOVA test for the "Grade Motivation" of the

Table 3: ANOVA analysis of Intrinsic motivation

ruore 5. rin to tri unui	<i>y</i> 515 61 mm		uon			
Anova: Single Factor	·					
SUMMARY						
Groups	Count	Sum	Average	Variance		
Novice	16	48.25	3.015625	1.66224		
Intermediate	16	49.25	3.078125	2.039323		
Expert	16	63	3.9375	1.229167		
ANOVA						
Source of Variation	SS	df	MS	F	P-value	F crit
Between Groups	8.492188	2	4.246094	2.583448	0.086675	3.204317
Within Groups	73.96094	45	1.643576			
Total	82.45313	47				

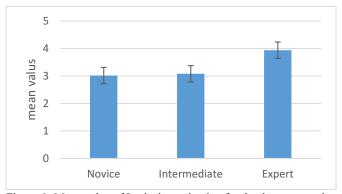


Figure 6: Mean value of Intrinsic motivation for the three categories

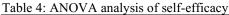
students after interaction with GTI modules based on the hypothesis.

• H5: the students had more exposure to other virtual reality games have more "Grade motivation" after interacting with GTI modules.

The results of the ANOVA test show that the difference was statistically not significant (p = 0.7 > 0.05). So, the results do not support our hypothesis, which greater familiarity with software games results in more grade motivation.

The graph (Figure. 9) shows that the mean value for all three categories of students range from 81.25% to 86.67%. The error

Anova:	Single Factor			
SUMMARY				
Groups	Count	Sum	Average	Variance
Novice	16	49.75	3.109375	1.691406
Intermediate	16	52	3.25	1.525
Expert	16	67.75	4.234375	1.26224



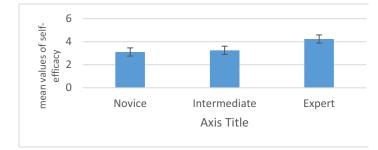


Figure 7: Mean value of self-efficacy for the three categories

bar on bar graphs shows the grade motivation with a 95% confidence level. So, most of the students (mean value 84.3%) got grade motivation toward learning when they used GTI modules for learning.

We did the ANOVA test for "Career Motivation" of the students after interaction with GTI modules based on the following hypothesis.

• H6: the students who had more exposure to other virtual reality games have more Career motivation after interacting with GTI modules.

The results of the ANOVA test show that the difference was statistically not significant (p = 0.9 > 0.05). So, the results do not support our hypothesis, which greater familiarity with software

games results in more Career motivation.

The graph (Figure. 10) shows that the mean value for all three categories of students ranges from 73.75% to 77.5%. The error bar on bar graphs shows the career motivation with a 95% confidence level. So, most of the students (mean value 75.63%) got Career motivation toward learning when they used GTI modules for learning.

6 Conclusions

We have designed and implemented GTI modules to motivate the students towards learning. We have used the fourdimensional framework with minor extension for the design of GTI modules. The GTI modules can be included in the regular classroom as a supplement of teaching. We have evaluated GTI modules using the SMQII questionnaire. The GTI modules were evaluated in the spring semester with 57 students (15 graduate and 42 undergraduate). We have done statistical analysis using ANOVA test and T-test. The ANOVA test for the four types ("Intrinsic Motivation"," self-determination", "Grade motivation", "Career motivation") of motivation, showed that the difference between the three groups (novice, intermediate and expert player) was not statistically significant. So, the results, conclude that greater familiarity doesn't affect the motivation of the students towards learning.

The outcomes of the statistical analysis (t-test) for the motivation have shown that the p-value (1.65E-11) of the t-

Anova: Single Factor						
SUMMARY						
Groups	Count	Sum	Average	Variance		
Novice	15	45	3	1.508929		
Intermediate	16	49.75	3.109375	1.341406		
Expert	15	59.75	3.983333	1.932738		
ANOVA						
Source of Variation	SS	df	MS	F	P-value	F crit
Between Groups	8.777095	2	4.388547	2.762742	0.074339	3.21448
Within Groups	68.30443	43	1.588475			
Total	77.08152	45				

Table 5: ANOVA analysis for self-determination

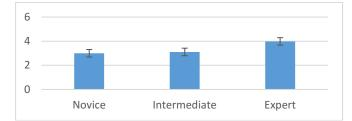


Figure 8: Mean value of self-determination for the three categories.

test is lesser than the hypothesized p-value (0.05). So, we can conclude that students felt motivated and engaged in learning. The result of the empirical evaluation shows that 74% of students (refer Figure 11) got motivated when they used GTI modules for learning.

Acknowledgments

This work is funded in part by the ARL Award: W911NF1820224 and NSF award #1923986.

Table 6: ANOVA analysis for Grade motivation Anova: Single Factor SUMMARY Groups Count Sum Average Variance Novice 16 68 4.25 1.207407 Intermediate 65 4.0625 1.277315 16 69.33333 4.333333 1.185185 Expert 16 ANOVA Source of Variation SS df MS F P-value F crit 0.778587 Between Groups 0.615741 2 0.30787 0.251672 3.204317 Within Groups 55.04861 45 1.223302 Total 55.66435 47

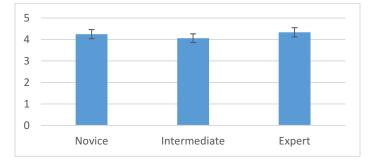


Figure 9: Mean value of grade motivation for the three categories.

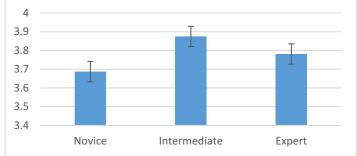


Figure 10: Mean value of Career motivation for the three categories.

Table 7:	ANOVA	analysis	for	career	motivation

Anova: Single Factor						
SUMMARY						
Groups	Count	Sum	Average	Variance		
Novice	16	59	3.6875	2.495833		
Intermediate	16	62	3.875	1.483333		
Expert	16	60.5	3.78125	1.765625		
ANOVA						
Source of Variation	SS	df	MS	F	P-value	F crit
Between Groups	0.28125	2	0.140625	0.073436	0.929307	3.204317
Within Groups	86.17188	45	1.914931			
Total	86.45313	47				

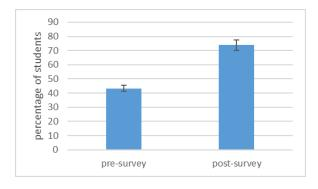


Figure 11: Mean value of motivation for pre- and post-survey

References

- Z. Alam, Y. Mehmood, I. Naseem, A. Rustam, and. A. Waqar, "Unethical Practices in University System: Pattern and Causes," Investigation from Pakistan (KPK), *Science Series Data Report*, 4(23), 2012.
- [2] J. Biggs and C. Tang, *Teaching for Wuality Learning at University: What the Student Does*, (3rd edition), Open University Press, Buckingham, UK, 2007.
- [3] A. Brandlow and, A. Bruckman, *HCI for Kids*, J. Jacko & A. Sears (Eds.), Human-Computer Interaction Handbook, Lawrence Erlbaum, Hillsdale, NJ, pp. 428–440, 2003.
- [4] A. Damasio, *Descartes' Error: Emotion, Reason, and the Human, Brain*, Grosset/Putnam, New York, 1994.
- [5] A. De Vincente and H. Pain, "Informing the Detection of the Students' Motivational State: An Empirical Study," S. A. Cerri, G. Gouarderes, and F. Paraguacu (Eds.), *Intelligent Tutoring Systems 2002*, Springer-Verlag, Heidelberg, Berlin, LNCS, 2363:932-943, 2002.
- [6] L. Dömeovál and A. Jindrova, "Unethical Behavior of the Students of the Czech University of Life Sciences," International Education Studies; 6(11):ISSN 1913-9020-E-ISSN 1913-9039, Published by Canadian Center of Science and Education, 2013.
- [7] S. Freitas and M. Oliver, "How Can Exploratory Learning with Games and Simulations within the Curriculum be Most Effectively Evaluated?" *Computers & Education* 46:249-264, 2006.
- [8] D. Goleman, *Emotional Intelligence*, Bantam Books, New York, 1995.
- [9] L. Harasim, Learning Theory and Online Technologies, Routledge, 2012.
- [10] D. Heersink and B. Moskal, "Measuring High School Students' Attitudes Toward Computing," *Proceedings of the 41 ACM Technical Symposium on Computer Science Education (SIGCSE '10)*, ACM New York, NY, USA, pp: 446-450, 2010.
- [11] A. Hoegh and B. Moskal, "Examining Science and Engineering Students' Attitudes Toward Computer Science", Proceedings of the 39th IEEE International Conference on Frontiers in Education Conference (FIE'09), IEEE Press, Piscataway, NJ, USA, pp: 1306-1311, 2009.

- [12] J. M. Keller, "Motivational Design of Instruction," C. M. Reigeluth (Ed.), *Instructional-Design Theories and Models: An Overview of their Current Status*, Lawrence Erlbaum Associates, Hillsdale, NJ, pp. 386-434, 1983.
- [13] K. Kuutti, "Activity Theory as a Potential Framework for Human-Computer Interaction Research," B. A. Nardi (Ed.), Context and Consciousness: Activity Theory and Human-Computer Interaction, The MIT Press, Cambridge, MA, pp. 17-44, 1996.
- [14] Y. Matsubara and Y. Nagamachi, "Motivation System and Human Model for Intelligent Tutoring," C. Frasson, G. Gauthier, and A. Lesgold (Eds.), *Proceedings of the 3rd International Conference on ITSs*, Springer-Verlag, Berlin, pp. 139-147, 1996.
- [15] J. G. Nicholls, "Quality and Equality in Intellectual Development: The Role of Motivation in Education," American Psychologist, 34(11):1071-1084, 1979.
- [16] E. Ossuetta and, S. Sharma, "Virtual Reality Instructional Modules in Education Based on Gaming Metaphor," IS&T International Symposium on Electronic Imaging (EI 2017), *The Engineering Reality of Virtual Reality Proceedings Papers*, Hyatt Regency San Francisco Airport, Burlingame, California, pp. 11-18, 29 January- 2 February 2017.
- [17] S. Papert, "Mindstorms: Children, Computers, and Powerful Ideas," *Basic Books*, New York, 1980.
 [18] S. Price, Y. Rogers, H. Neale, M. Scaife, and D. Stanton, "Using Tangibles to Promote Novel Forms of Playful Learning, Interacting with Computers," Interacting with Computers, 15(2):169-185, 2003.
- [18] S. Price, Y. Rogers, H. Neale, M. Scaife, and D. Stanton, "Using Tangibles to Promote Novel Forms of Playful Learning, Interacting with Computers," Interacting with Computers, 15(2):169-185, 2003.
- [19] S. Rajeev, A. Sahu, and S. Sharma, "Game Theme Based Instructional Module to teach Binary Trees Data Structure," *Proceedings of ISCA 26th International Conference on Software Engineering and Data Engineering*, San Diego, CA, USA, pp. 13-18, October 2-4, 2017.
- [20] S. Rajeev, S. Sharma, and, J. Stigall, "Game-Theme Based Instructional Module for Teaching Object-Oriented Programming," *Proceedings of the IEEE International Conference on Computational Science and Computational Intelligence (CSCI)*, Las Vegas, USA, DOI 10.1109/CSCI.2015.3, pp. 252-257, December 7-9, 2015.
- [21] S. Sharma and J. Stigall, "Virtual Reality Instructional Modules for Introductory Programming Courses," *Proceedings of IEEE Integrated STEM Education Conference (ISEC)*, DOI:978-1-5090-5379-7/17, Princeton, New Jersey, Saturday, pp.: 33-41, March 11, 2017.
- [22] S. Sharma and, J. Stigall, "Usability and Learning Effectiveness of Game-Themed Instructional (GTI) Module for Teaching Stacks and Queues," *Proceedings of IEEE SoutheastCon 2018*, Hilton Bay Front, St.

34

Petersburg, FL, USA, pp. 1-6, April 19 - 22, 2018.

- [23] T. Soldato, "Detecting and Reacting to the Learner's Motivational State," C. Frasson, G. Gauthier & G. I. McCalla (Eds.), *Intelligent Tutoring Systems: Proceedings of ITS'92*, Montréal, Canada, Springer-Verlag, New York, pp. 567-574, 1992.
- [24] K. Squire, "Cultural Framing of Computer/Video Games," Game Studies, 2(1), See http://www.game studies.org/0102/squire/, Last accessed 15th March 2005.
- [25] S. Woods, *Loading the Dice: The Challenge of Serious Video Games, Game Studies*, 4(1)http://www.game studies. org/0401/woods/, Last accessed 15th March 2005.

Sarika Rajeev (photo not available) is an Adjunct Professorial Lecturer in the Department of Computer Science at American University. She also worked as an Adjunct faculty in the Computational and Data Science department at George Mason University. She has received D.Sc. in Computer Science Bowie State University in 2018. She has published many papers under Dr. Sharma, Director of the Virtual Reality Laboratory, at College of Arts and Science at Bowie State University. The Virtual Reality Laboratory applies virtual reality and augmented reality as a tool for learning, training, and education. Sarika's research focus is on instructional modules, software development, SDLC and Data Science. Her work is motivated by the need of research in game theme based instructional modules to teach introductory programming.

Sharad Sharma (photo not available) is Professor in the Department of Computer Science at Bowie State University. He has received a Ph.D. in Computer Engineering from Wayne State University, Detroit, MI in 2006 and an M.S. from University of Michigan, Ann Arbor, MI in 2003. He has won the "Outstanding Researcher Award" in 2011 and 2013, "Outstanding Faculty Award" in year 2012, "Outstanding Publication Award" in year 2010, and "Outstanding Young Faculty Award" in year 2009 at College of Arts and Science at Bowie State University. Dr. Sharma is the Director of the Virtual Reality Laboratory at Bowie State University. The laboratory applies virtual reality and augmented reality as a tool for learning, training, and education. Dr. Sharma's research focus is on Modeling and Simulation of Emergency Evacuation, Human Behavior Modeling, Agent-Based Modeling, Multi-Agent System, Gaming, Fuzzy Logic, Data Science and Data Visualization.