SOSTOOLS

Sum of Squares Optimization Toolbox for MATLAB

User's guide

Version 4.00

14th September 2021

Antonis Papachristodoulou¹ James Anderson² Giorgio Valmorbida³ Stephen Prajna⁴ Peter Seiler⁵ Pablo A. Parrilo⁶ Matthew M. Peet⁷ Declan Jagt⁷

¹Department of Engineering Science University of Oxford, Oxford, U.K.

> ²Columbia University New York, NY – USA

³Laboratoire de Signaux et Systèmes CentraleSupélec, Gif sur Yvette, 91192, France

⁴Control and Dynamical Systems California Institute of Technology, Pasadena, CA 91125 – USA

 $^5{\rm Aerospace}$ and Engineering Mechanics Department University of Minnesota, Minneapolis, MN 55455-0153 - USA

⁶Laboratory for Information and Decision Systems Massachusetts Institute of Technology, Massachusetts, MA 02139-4307 – USA

⁷School for the Engineering of Matter, Transport, and Energy Arizona State University, Tempe, AZ 85255-6106 – USA Copyright (C) 2002, 2004, 2013, 2016, 2018, 2021 A. Papachristodoulou, J. Anderson, G. Valmorbida, S. Prajna, P. Seiler, P. A. Parrilo, M. Peet, D. Jagt

This program is free software; you can redistribute it and/or modify it under the terms of the GNU General Public License as published by the Free Software Foundation; either version 2 of the License, or (at your option) any later version.

This program is distributed in the hope that it will be useful, but WITHOUT ANY WARRANTY; without even the implied warranty of MERCHANTABILITY or FITNESS FOR A PARTICULAR PURPOSE. See the GNU General Public License for more details.

You should have received a copy of the GNU General Public License along with this program; if not, write to the Free Software Foundation, Inc., 59 Temple Place - Suite 330, Boston, MA 02111-1307, USA.

Contents

1	Abo	out SOSTOOLS v4.00	5		
2	Get 2.1 2.2 2.3 2.4	2.2 What SOSTOOLS Does			
	2.4	Other Things You Need to Know	12		
3		ving Sum of Squares Programs	13		
	3.1	Polynomial Representation and Manipulations	13		
	3.2	Initializing a Sum of Squares Program	15		
	3.3	Variable Declaration	15		
		3.3.1 Scalar Decision Variables	16		
		3.3.2 Scalar Polynomial Variables	17		
		3.3.3 An Aside: Constructing Vectors of Monomials	18		
		3.3.4 Sum of Squares Variables	19		
		3.3.5 Matrix Variables	20		
		3.3.6 Customized Variables	22		
	3.4	Adding Constraints	23		
		3.4.1 Equality Constraints	23		
		3.4.2 Inequality Constraints	23		
		3.4.3 Exploiting Sparsity	24		
		3.4.4 Multipartite Structure	26		
		3.4.5 Matrix Inequality Constraints	27		
	3.5	Setting an Objective Function	29		
	3.6	Calling Solver	29		
		3.6.1 Options	29		
		3.6.2 Output from sossolve	30		
	3.7	Getting Solutions	32		
4	Apr	olications of Sum of Squares Programming	33		
-	4.1	Sum of Squares Test	33		
	4.2	Lyapunov Function Search	34		
	4.3	Global and Constrained Optimization	36		
	4.4	Matrix Copositivity	40		
	4.5	Upper Bound of Structured Singular Value	41		
	4.6	MAX CUT	43		

4	CONTENTS

	4.7 Chebyshev Polynomials 4.8 Bounds in Probability 4.9 SOS Matrix Decomposition 4.10 Set Containment	46 51
5	Interfaces to Additional Packages 5.1 INTSOSTOOLS 5.2 frlib 5.2.1 Example code	55
6	Inside SOSTOOLS	59
7	List of Functions	67

Chapter 1

About SOSTOOLS v4.00

The release of SOSTOOLS v4.00 comes as we approach the twentieth anniversary of the original release of SOSTOOLS v1.00 back in April, 2002. SOSTOOLS was originally envisioned as a flexible tool for parsing and solving polynomial optimization problems, using the SOS tightening of polynomial positivity constraints, and capable of adapting to the ever-evolving fauna of applications of SOS. There are currently a variety of SOS programming parsers beyond SOSTOOLS, including YALMIP, Gloptipoly, SumOfSquares, and others. We hope SOSTOOLS remains the most intuitive, robust and adaptable toolbox for SOS programming. Recent progress in Semidefinite programming has opened up new possibilities for solving large Sum of Squares programming problems, and we hope the next decade will be one where SOS methods will find wide application in different areas.

As many users of SOSTOOLS have already pointed out, parsing poses a significant computational and memory overhead in the process of solving a SOS problem, especially if that problem is large. Failure to solve large-scale SOS programming problems is many times traced back, not to the size of the resulting SDP, but rather to the computational and memory requirements of defining the SDP in the first place – i.e. the parsing. In this sense, SOS parsers are not as efficient as they could be for parsing large-scale SOS problems. In previous versions of SOSTOOLS we have already incorporated the multipoly toolbox – stripping out much of the overhead associated with Matlab's symbolic math toolbox, and offering an alternative way of parsing SOS programs. The inclusion of the multipoly toolbox resulted in a significant decrease in parsing time and memory overhead. And yet, the computational and memory complexity of parsing large-scale SOS programming problems still remained a challenge, due to the tens of thousands of decision variables which appear in such large-scale SOS programming problems.

In SOSTOOLS v4.00, we implement a parsing approach that reduces the computational and memory requirements of the parser below that of the SDP solver itself. To do this, we have completely re-developed the internal structure of our polynomial decision variables. Specifically, polynomial and SOS variable declarations made using sossosvar, sospolyvar, sosmatrixvar, etc now return a new polynomial structure, dpvar. This new polynomial structure, is optimized for decision variables, compatible with the multipoly toolbox, and documented in the enclosed dpvar guide, and isolates the scalar SDP decision variables in the SOS program from the independent variables used to construct the SOS program. As a result, the complexity of the parser scales almost linearly in the number of decision variables (significantly lower than the complexity of SDP solvers). While it is likely that most users will notice no difference in function between SOSTOOLS 3.01 and SOSTOOLS 4.00, the internal parsing of these SOS programs has now been improved. As a result of these changes, almost all users will notice a significant increase in speed, with large-

scale problems experiencing the most dramatic speedups. Parsing time is now always less than 10% of time spent in the SDP solver and as a result, it is now possible to solve, e.g. local nonlinear stability analysis with 10 variables using degree 4 polynomials.

As mentioned above, the SOSTOOLS interface has changed very little with v4.00. Furthermore, we retain support for the use of symbolic variables (although we highly recommend using pvar). As a result, this user guide has changed very little. The only significant addition is support for the MOSEK [1] SDP solver, the sospsimplify routine [25], and the addition of sosquadvar (which can be used for creating customized decision variables which fall outside the scope of sossosvar, sospolyvar, sosmatrixvar, etc.).

The highlights of the latest SOSTOOLS release are listed below:

- Compatibility with newer versions of MATLAB including R2021a.
- A new dpvar internal decision variable structure.
- Interface to MOSEK [1].
- Ability to call sospsimplify [25].
- sosquadvar A general-purpose function for declaring customized decision variables.

Chapter 2

Getting Started with SOSTOOLS

SOSTOOLS is a free, third-party MATLAB¹ toolbox for solving sum of squares programs. The techniques behind it are based on the sum of squares decomposition for multivariate polynomials [6], which can be efficiently computed using semidefinite programming [32]. SOSTOOLS is developed as a consequence of the recent interest in sum of squares polynomials [16, 17, 26, 6, 23, 14, 12], partly due to the fact that these techniques provide convex relaxations for many hard problems such as global, constrained, and boolean optimization.

Besides the optimization problems mentioned above, sum of squares polynomials (and hence SOSTOOLS) find applications in many other areas. This includes control theory problems, such as: search for Lyapunov functions to prove stability of a dynamical system, computation of tight upper bounds for the structured singular value μ [16], and stabilization of nonlinear systems [21]. Some examples related to these problems, as well as several other optimization-related examples, are provided and solved in the demo files that are distributed with SOSTOOLS.

In the next two sections, we will provide a quick overview on sum of squares polynomials and programs, and show the role of SOSTOOLS in sum of squares programming.

2.1 Sum of Squares Polynomials and Sum of Squares Programs

A multivariate polynomial $p(x_1,...,x_n) \triangleq p(x)$ is a sum of squares (SOS, for brevity), if there exist polynomials $f_1(x),...,f_m(x)$ such that

$$p(x) = \sum_{i=1}^{m} f_i^2(x). \tag{2.1}$$

It is clear that f(x) being an SOS naturally implies $f(x) \ge 0$ for all $x \in \mathbb{R}^n$. For a (partial) converse statement, we remind you of the equivalence, proven by Hilbert, between "nonnegativity" and "sum of squares" in the following cases:

- Univariate polynomials, any (even) degree.
- Quadratic polynomials, in any number of variables.
- Quartic polynomials in two variables.

(see [23] and the references therein). In the general multivariate case, however, $f(x) \ge 0$ in the usual sense does not necessarily imply that f(x) is SOS. Notwithstanding this fact, the crucial

¹A registered trademark of The MathWorks, Inc.

thing to keep in mind is that, while being stricter, the condition that f(x) is SOS is much more computationally tractable than nonnegativity [16]. At the same time, practical experience indicates that replacing nonnegativity with the SOS property in many cases leads to the exact solution.

The SOS condition (2.1) is equivalent to the existence of a positive semidefinite matrix Q, such that

$$p(x) = Z^{T}(x)QZ(x), (2.2)$$

where Z(x) is some properly chosen vector of monomials. Expressing an SOS polynomial using a quadratic form as in (2.2) has also been referred to as the Gram matrix method [6, 20].

As hinted above, sums of squares techniques can be used to provide tractable relaxations for many hard optimization problems. A very general and powerful relaxation methodology, introduced in [16, 17], is based on the *Positivstellensatz*, a central result in real algebraic geometry. Most examples in this manual can be interpreted as special cases of the practical application of this general relaxation method. In this type of relaxations, we are interested in finding polynomials $p_i(x)$, $i = 1, 2, ..., \hat{N}$ and sums of squares $p_i(x)$ for $i = (\hat{N} + 1), ..., N$ such that

$$a_{0,j}(x) + \sum_{i=1}^{N} p_i(x)a_{i,j}(x) = 0$$
, for $j = 1, 2, \dots, J$,

where the $a_{i,j}(x)$'s are some given constant coefficient polynomials. Problems of this type will be termed "sum of squares programs" (SOSP). Solutions to SOSPs like the above provide certificates, or *Positivstellensatz refutations*, which can be used to prove the nonexistence of real solutions of systems of polynomial equalities and inequalities (see [17] for details).

The basic feasibility problem in SOS programming will be formulated as follows:

FEASIBILITY:

Find

polynomials $p_i(x)$, for $i = 1, 2, ..., \hat{N}$ sums of squares $p_i(x)$, for $i = (\hat{N} + 1), ..., N$

such that

$$a_{0,j}(x) + \sum_{i=1}^{N} p_i(x)a_{i,j}(x) = 0, \quad \text{for } j = 1, 2, \dots, \hat{J},$$
 (2.3)

$$a_{0,j}(x) + \sum_{i=1}^{N} p_i(x)a_{i,j}(x)$$
 are sums of squares $(\geq 0)^2$,

for
$$j = (\hat{J} + 1), (\hat{J} + 2), \dots, J.$$
 (2.4)

In this formulation, the $a_{i,j}(x)$ are given scalar constant coefficient polynomials. The $p_i(x)$'s will be termed SOSP variables, and the constraints (2.3)–(2.4) are termed SOSP constraints. The feasible set of this problem is convex, and as a consequence SOS programming can in principle be solved using the powerful tools of convex optimization [4].

It is obvious that the same program can be formulated in terms of constraints (2.3) only, by introducing some extra sums of squares as slack program variables. However, we will keep this

²Whenever constraint $f(x) \ge 0$ is encountered in an SOSP, it should always be interpreted as "f(x) is an SOS".

more explicit notation for its added flexibility, since in most cases it will help make the problem statement clearer.

Since many problems are more naturally formulated using inequalities, we will call the constraints (2.4) "inequality constraints", and denote them by ≥ 0 . It is important, however, to keep in mind the (possible) gap between nonnegativity and SOS.

Besides pure feasibility, the other natural class of problems in convex SOS programming involves optimization of an objective function that is linear in the coefficients of $p_i(x)$'s. The general form of such optimization problem is as follows:

OPTIMIZATION:

Minimize the linear objective function

$$w^T c$$
,

where c is a vector formed from the (unknown) coefficients of

polynomials
$$p_i(x)$$
, for $i = 1, 2, ..., \hat{N}$
sums of squares $p_i(x)$, for $i = (\hat{N} + 1), ..., N$

such that

$$a_{0,j}(x) + \sum_{i=1}^{N} p_i(x)a_{i,j}(x) = 0, \quad \text{for } j = 1, 2, ..., \hat{J},$$
 (2.5)

$$a_{0,j}(x) + \sum_{i=1}^{N} p_i(x) a_{i,j}(x) \quad \text{are sums of squares } (\geq 0),$$

for
$$j = (\hat{J} + 1), (\hat{J} + 2), ..., J,$$
 (2.6)

In this formulation, w is the vector of weighting coefficients for the linear objective function.

Both the feasibility and optimization problems as formulated above are quite general, and in specific cases reduce to well-known problems. In particular, notice that if all the unknown polynomials p_i are restricted to be constants, and the $a_{i,j}, b_{i,j}$ are quadratic forms, then we exactly recover the standard linear matrix inequality (LMI) problem formulation. The extra degrees of freedom in SOS programming are actually a bit illusory, as every SOSP can be exactly converted to an equivalent semidefinite program [16]. Nevertheless, for several reasons, the problem specification outlined above has definite practical and methodological advantages, and establishes a useful framework within which many specific problems can be solved, as we will see later in Chapter 4.

2.2 What SOSTOOLS Does

Currently, sum of squares programs are solved by reformulating them as semidefinite programs (SDPs), which in turn are solved efficiently e.g. using interior point methods. Several commercial as well as non-commercial software packages are available for solving SDPs. While the conversion from SOSPs to SDPs can be manually performed for small size instances or tailored for specific problem classes, such a conversion can be quite cumbersome to perform in general. It is therefore desirable to have a computational aid that automatically performs this conversion for general SOSPs. This is exactly where SOSTOOLS comes to play. It automates the conversion from SOSP to SDP, calls the SDP solver, and converts the SDP solution back to the solution of the original

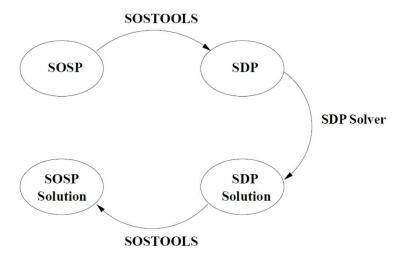


Figure 2.1: Diagram depicting relations between sum of squares program (SOSP), semidefinite program (SDP), SOSTOOLS, and SeDuMi/SDPT3/CSDP/SDPNAL/SDPNAL+/SDPA/Mosek.

SOSP. At present there is an interface between SOSTOOLS and the following free MATLAB based SDP solvers: i) SeDuMi [27], ii) SDPT3 [29], iii) CSDP [3], iv) SDPNAL [34], v) SDPNAL+ [33], vi) SDPA [13], and MOSEK [1]. This whole process is depicted in Figure 2.1.

In the original release of SOSTOOLS, polynomials are implemented solely as symbolic objects, making full use of the capabilities of the MATLAB Symbolic Math Toolbox. This gives to the user the benefit of being able to do all polynomial manipulations using the usual arithmetic operators: +, -, *, /, ^; as well as operations such as differentiation, integration, point evaluation, etc. In addition, this provides the possibility of interfacing with the Maple³ symbolic engine and the Maple library (which is very advantageous). Unfortunately, not all users have access to the MATLAB Symbolic Math Toolbox. Furthermore, the Symbolic Math Toolbox has rather high computation and memory complexity. As a result, starting with SOSTOOLS v3.01 (although we continue to support the Symbolic Math Toolbox) we now highly recommend using our alternative custombuilt polynomial multipoly (pvar) object to construct SOSP problems. Significantly, starting with SOSTOOLS v4.00, use of these multipoly objects allows the user to leverage the significant speedups associated with the internal dpvar decision variable structure.

The SOSTOOLS user interface has been designed to be as simple, as easy to use, and as transparent as possible, while keeping a large degree of flexibility. An SOSP is created by declaring SOSP variables (e.g., the $p_i(x)$'s in Section 1.1), adding SOSP constraints, setting the objective function, and so forth. After the program is created, one function is called to run the solver and finally the solutions to SOSP are retrieved using another function. These steps will be presented in more details in Chapter 2.

Alternatively, "customized" functions for special problem classes (such as Lyapunov function computation, etc.) can be directly used, with no user programming whatsoever required. These are presented in the first three sections of Chapter 3.

³A registered trademark of Waterloo Maple Inc.

2.3 System Requirements and Installation Instruction

To install and run SOSTOOLS v4.00, MATLAB R2009a or later is required. Older versions of both MATLAB and the symbolic toolbox (if using sym polynomial objects) may be sufficient however SOSTOOLS v4.00 has only been tested on versions 2009a – 2021a. Here is a list of requirements:

- MATLAB R2009a or later.
- Symbolic Math Toolbox version 5.7 or later (if using sym polynomial objects).
- A PC with minimum 8GB RAM (more is better)
- One of the following SDP solvers: SeDuMi, SDPT3, CSDP, SDPNAL, SDPA, and MOSEK. Each solver must be installed before SOSTOOLS can be used. The user is referred to the relevant documentation to see how this is done^{4,5}. The solvers can be downloaded from:

SeDuMi: http://sedumi.ie.lehigh.edu

SDPT3: http://www.math.nus.edu.sg/~mattohkc/sdpt3.html

CSDP: https://projects.coin-or.org/Csdp/

SDPNAL: http://www.math.nus.edu.sg/~mattohkc/SDPNAL.html

SDPNAL+: http://www.math.nus.edu.sg/~mattohkc/SDPNALplus.html

SDPA: http://sdpa.sourceforge.net/index.html

MOSEK: https://www.mosek.com/downloads/

Note that if you do not have access to the Symbolic Toolbox then SOSTOOLS v4.00 can be used with the multivariate polynomial toolbox and any version of MATLAB.

SOSTOOLS can be easily run on a UNIX workstation, on Windows operating systems, and Mac OSX. It utilizes MATLAB sparse matrix representation for good performance and to reduce the amount of memory needed. To give an illustrative figure of the computational load, all examples in Chapter 4 except the μ upper bound example, are solved in less than 10 seconds by SOSTOOLS running on a PC with Intel Celeron 700 MHz processor and 96 MBytes of RAM. Even the μ upper bound example is solved in less than 25 seconds using the same system.

SOSTOOLS is available for free under the GNU General Public License. The most recent version of SOSTOOLS can be downloaded from GitHub at https://github.com/oxfordcontrol/SOSTOOLS. Previous versions can be downloaded from http://www.eng.ox.ac.uk/control/sostools/or http://www.cds.caltech.edu/sostools or http://www.mit.edu/~parrilo/sostools/ or http://control.asu.ed/sostools/. Once you download the zip file, you should extract its contents to the directory where you want to install SOSTOOLS. In UNIX, you may use

```
unzip -U SOSTOOLS.nnn.zip -d your_dir
```

where nnn is the version number, and your_dir should be replaced by the directory of your choice. In Windows operating systems, you may use programs like Winzip to extract the files.

After this has been done, you must add the SOSTOOLS directory and its subdirectories to the MATLAB path. This is done in MATLAB by choosing the menus File --> Set Path --> Add with Subfolders ..., and then typing the name of SOSTOOLS main directory. This completes

⁴It is not recommended that both SDPNAL and SDPT3 be on the MATLAB path simultaneously.

 $^{^{5}}$ To use the CSDP solver please note that the CSDP binary file must be in the working directory and not simply be on the MATLAB path.

the SOSTOOLS installation. Alternatively, run the script addsostools.m from the SOSTOOLS directory.

2.4 Other Things You Need to Know

The directory in which you install SOSTOOLS contains several subdirectories. Two of them are:

- sostools/docs: containing this user's manual and license file.
- sostools/demos: containing several demo files.

The demo files in the second subdirectory above implement the SOSPs corresponding to examples in Chapter 4.

Throughout this user's manual, we use the typewriter typeface to denote MATLAB variables and functions, MATLAB commands that you should type, and results given by MATLAB. MATLAB commands that you should type will also be denoted by the symbol >> before the commands. For example,

```
>> x = sin(1)
x =
0.8415
```

In this case, $x = \sin(1)$ is the command that you type, and x = 0.8415 is the result given by MATLAB.

Finally, you can send bug reports, comments, and suggestions to sostools@cds.caltech.edu, or directly on GitHub. Any feedback is greatly appreciated.

Chapter 3

Solving Sum of Squares Programs

SOSTOOLS can solve two kinds of sum of squares programs: the feasibility and optimization problems, as formulated in Chapter 2. To define and solve an SOSP using SOSTOOLS, you simply need to follow these steps:

- 1. Initialize the SOSP.
- 2. Declare the SOSP variables.
- 3. Define the SOSP constraints.
- 4. Set objective function (for optimization problems).
- 5. Call solver.
- 6. Get solutions.

In the next sections, we will describe each of these steps in detail. But first, we will look at how polynomials are represented and manipulated in SOSTOOLS.

3.1 Polynomial Representation and Manipulations

Polynomials in SOSTOOLS can have representation as symbolic objects, using the MATLAB Symbolic Toolbox. Typically, a polynomial is created by first declaring its independent variables and then constructing it using the usual algebraic manipulations. For example, to create a polynomial $p(x,y) = 2x^2 + 3xy + 4y^4$, you declare the independent variables x and y by typing

```
>> syms x y;
```

and then construct p(x,y) as follows:

```
>> p = 2*x^2 + 3*x*y + 4*y^4
p =
2*x^2+3*x*y+4*y^4
```

Polynomials such as the one created above can then be manipulated using the usual operators: +, -, *, /, $\hat{}$. Another operation which is particularly useful for control-related problems such

as Lyapunov function search is differentiation, which can be done using the function diff. For instance, to find the partial derivative $\frac{\partial p}{\partial x}$, you should type

```
>> dpdx = diff(p,x)
dpdx =
4*x+3*y
```

For other types of symbolic manipulations, we refer you to the manual and help comments of the Symbolic Math Toolbox.

Starting with SOSTOOLS v3.01, users are encouraged to use the alternative custom-built multipoly polynomial object in the Multivariate Polynomial Toolbox – a freely available toolbox for constructing and manipulating multivariate polynomials included in SOSTOOLS directory multipoly. In the remainder of the section, we give a brief introduction to the multipoly polynomial objects in SOSTOOLS.

Independent polynomial variables are created with the pvar command. For example, the following command creates three independent variables:

```
>> pvar x1 x2 x3
```

New polynomial objects can now be created from these variables, and manipulated using, e.g. standard addition, multiplication, and integer exponentiation functions:

```
>> p = x3^4+5*x2+x1^2
p =
x3^4 + 5*x2 + x1^2
```

Matrices of polynomials can be created from polynomials using horizontal/vertical concatenation and block diagonal augmentation, e.g.:

Naturally, it is also possible to build new polynomial matrices from already constructed submatrices. Elements of a polynomial matrix can be referenced and assigned using the standard MATLAB referencing notation:

```
>> M1(1,2)=x1*x2
M1 =
  [ x3^4 + 5*x2 + x1^2 , x1*x2 ]
  [ 0 , 2*x2 ]
```

The internal data structure for an $N \times M$ polynomial matrix of V variables and T terms consists of a $T \times NM$ sparse coefficient matrix, a $T \times V$ degree matrix, and a $V \times 1$ cell array of variable names. This information can be easily accessed through the MATLAB field accessing operators: p.coefficient, p.degmat, and p.varname. The access to fields uses a case insensitive, partial-match. Thus abbreviations, such as p.coef, can also be used to obtain the coefficients,

degrees, and variable names. Many additional operations exist in the multipoly toolbox such as trace, transpose, determinant, differentiation, logical equal/not equal etc. In addition, multipoly includes converters between the symbolic and multipoly formats using s2p and p2s. Finding the roots of a multipoly polynomial can we performed using psolve. See the included multipoly documentation for a complete list of functions.

The input to the SOSTOOLS commands can be specified using either the symbolic objects or multipoly polynomial objects (although they cannot be mixed). The advantage of using the multipoly polynomial format is that it unlocks the internal use of the dpvar structure for polynomial decision variables as defined in Section 3.3.

The dpvar polynomial format is similar to the multipoly polynomial format with the exception that it includes a list of decision variables to be used in the SDP solver. dpvar polynomials are only created using decision variable declarations as described in Section 3.3. Once a dpvar polynomial has been created, it can be manipulated in the same manner as a symbolic or multipoly object, with the exception that two dpvar objects cannot be multiplied, as this would create a bilinearity in the resulting SDP. dpvar structures can, however, be combined with multipoly objects using addition, subtraction, and multiplication.

The internal data structure for an $M \times N$ polynomial matrix of V independent variables, D decision variables and T monomials consists of a $(D+1)M \times NT$ sparse coefficient matrix, a $T \times V$ degree matrix, a $V \times 1$ cell array of variable names, and a $D \times 1$ cell array of decision variable names. This information can be easily accessed through the MATLAB field accessing operators: p.coefficient, p.degmat, p.varname, and p.dvarname. See the dpvar user manual included in the SOSTOOLS documentation for additional details.

3.2 Initializing a Sum of Squares Program

A sum of squares program is initialized using the command sosprogram. A vector containing independent variables in the program has to be given as an argument to this function. Thus, if the polynomials in our program have x and y as the independent variables, then we initialize the SOSP using

```
>> Program1 = sosprogram([x;y]);
```

The command above will initialize an empty SOSP called Program1.

Symbolic or Multipoly Format When sosprogam is called and Program1 initialized, SOS-TOOLS will detect whether the variables x and y are symbolic or multipoly format. Once sosprogram has been called, this polynomial type is hardcoded into Program1 and cannot be changed.

3.3 Variable Declaration

After the program is initialized, the SOSP decision variables have to be declared. There are five functions used for this purpose, corresponding to variables of these types:

- Scalar decision variables.
- Polynomial variables.

- Sum of squares variables.
- Matrix of polynomial variables.
- Matrix of sum of squares variables.
- Customized variables.

Each of them will be described in the following subsections.

3.3.1 Scalar Decision Variables

Scalar decision variables in an SOSP are meant to be unknown scalar constants. The variable γ in sosdemo3.m (see Section 3.3) is an example of such a variable. These variables can be declared either by specifying them when an SOSP is initialized with sosprogram, or by declaring them later using the function sosdecvar.

Symbolic Math Format To declare decision variables using the Symbolic Math Toolbox, you must first create symbolic objects corresponding to your decision variables. This is performed using the functions syms or sym from the Symbolic Math Toolbox, in a way similar to the one you use to define independent variables in Section 3.1. As explained earlier, you can declare the decision variables when you initialize an SOSP, by giving them as a second argument to sosprogram. Thus, to declare variables named a and b, use the following command:

```
>> syms x y a b;
>> Program2 = sosprogram([x;y],[a;b]);
```

Alternatively, you may declare these variables after the SOSP is initialized, or add some other decision variables to the program, using the function sosdecvar. For example, the sequence of commands above is equivalent to

```
>> syms x y a b;
>> Program3 = sosprogram([x;y]);
>> Program3 = sosdecvar(Program3,[a;b]);
and also equivalent to
>> syms x y a b;
>> Program4 = sosprogram([x;y],a);
>> Program4 = sosdecvar(Program4,b);
```

Multipoly Format When using multipoly objects, the process is slightly different that for symbolic variables. Specifically, decision variables should be created using the command dpvar and independent variables should be created using pvar. Considering the syntax used above, we would have either

```
>> pvar x y;
>> dpvar a b;
>> Program2 = sosprogram([x;y],[a;b]);
or
```

```
>> pvar x y;
>> dpvar a b;
>> Program3 = sosprogram([x;y]);
>> Program3 = sosdecvar(Program3,[a;b]);

Note that for compatibility with legacy codes, the user may still use
>> pvar x y a b;
>> Program2 = sosprogram([x;y],[a;b]);
```

This legacy usage will result in a very slight reduction in efficiency of the parser.

3.3.2 Scalar Polynomial Variables

Polynomial variables in a sum of squares program are simply polynomials with unknown coefficients (e.g. $p_1(x)$ in the feasibility problem formulated in Chapter 1). Polynomial variables can obviously be created by declaring its unknown coefficients as decision variables, and then constructing the polynomial itself via some algebraic manipulations. For example, to create a polynomial variable $v(x,y) = ax^2 + bxy + cy^2$, where a, b, and c are the unknowns, you can use the following commands:

```
>> Program5 = sosdecvar(Program5,[a;b;c]);
>> v = a*x^2 + b*x*y + c*y^2;
```

However, such an approach would be inefficient for polynomials with many coefficients. In such a case, you should use the function sospolyvar to declare a polynomial variable:

```
>> [Program6,v] = sospolyvar(Program6,[x^2; x*y; y^2]);
In this case v will be
>> v

v =
coeff_1*x^2+coeff_2*x*y+coeff_3*y^2
```

We see that **sospolyvar** automatically creates decision variables corresponding to monomials in the vector which is given as the second input argument to it, and then constructs a polynomial variable from these coefficients and monomials. This polynomial variable is returned as the second output argument of **sospolyvar**.

NOTE:

- 1. sospolyvar and sossosvar (see Section 2.3.4) name the unknown coefficients (scalar decision variables) in a polynomial/SOS variable by coeff_nnn, where nnn is a number. Names that begin with coeff_ are reserved for this purpose, and therefore must not be used elsewhere.
- 2. By default, the decision variables coeff_nnn created by sospolyvar or sossosvar will only be available in the function workspace, and therefore cannot be manipulated in the MATLAB workspace. Sometimes it is desirable to have these decision variables available in the MATLAB workspace, such as when we want to set an objective function of an SOSP that involves one or more of these variables. In this case, a third argument 'wscoeff' has to be given to sospolyvar or sossosvar. For example, using

```
>> [Program7,v] = sospolyvar(Program7,[x^2; x*y; y^2],'wscoeff');
>> v

v =
coeff_1*x^2+coeff_2*x*y+coeff_3*y^2

you will be able to directly use coeff_1 and coeff_2 in the MATLAB workspace, as shown below.
>> w = coeff_1+coeff_2

w =
coeff_1+coeff_2
```

3. SOSTOOLS requires monomials that are given as the second input argument to sospolyvar and sossosvar to be unique, meaning that there are no repeated monomials.

3.3.3 An Aside: Constructing Vectors of Monomials

We have seen in the previous subsection that for declaring SOSP variables using sospolyvar we need to construct a vector whose entries are monomials. While this can be done by creating the individual monomials and arranging them as a vector, SOSTOOLS also provides a function, named monomials, that can be used to construct a column vector of monomials with some pre-specified degrees. This will be particularly useful when the vector contains a lot of monomials. The function takes two arguments: the first argument is a vector containing all independent variables in the monomials, and the second argument is a vector whose entries are the degrees of monomials that you want to create. As an example, to construct a vector containing all monomials in x and y of degree 1, 2, and 3, type the following command:

```
\rightarrow VEC = monomials([x; y],[1 2 3])
VEC =
x]
y]
x^2]
x*y]
y^2]
x^3]
[x^2*y]
[x*y^2]
Γ
    y^3]
```

We clearly see that VEC contains all monomials in x and y of degree 1, 2, and 3.

For some problems, such as Lyapunov stability analysis for linear systems with parametric uncertainty, it is desirable to declare polynomials with a certain structure called the *multipartite*

structure. See Section 3.4.4 for a more thorough discussion on this kind of structure. Multipartite polynomials are declared using a monomial vector that also has multipartite structure. To construct multipartite monomial vectors, the command mpmonomials can be used. For example,

```
>> VEC = mpmonomials({[x1; x2],[y1; y2],[z1]},{1:2,1,3})
```

VEC =

```
[ z1^3*x1*y1]
[ z1^3*x2*y1]
[ z1^3*x1^2*y1]
[ z1^3*x1*x2*y1]
[ z1^3*x2^2*y1]
[ z1^3*x1*y2]
[ z1^3*x2*y2]
[ z1^3*x1^2*y2]
[ z1^3*x1*x2*y2]
[ z1^3*x1*x2*y2]
[ z1^3*x2^2*y2]
```

will create a vector of multipartite monomials where the partitions of the independent variables are $S_1 = \{x_1, x_2\}$, $S_2 = \{y_1, y_2\}$, and $S_3 = \{z_1\}$, whose corresponding degrees are 1–2, 1, and 3.

3.3.4 Sum of Squares Variables

Sum of squares variables are also polynomials with unknown coefficients, similar to polynomial variables described in Section 3.3.2. The difference is, as its name suggests, that an SOS variable is constrained to be an SOS. This is imposed by internally representing an SOS variable in the Gram matrix form (cf. Section 2.1),

$$p(x) = Z^{T}(x)QZ(x) (3.1)$$

and requiring the coefficient matrix Q to be positive semidefinite.

To declare an SOS variable, you must use the function sossosvar. The monomial vector Z(x) in (3.1) has to be given as the second input argument to the function. Like sospolyvar, this function will automatically declare all decision variables corresponding to the matrix \mathbb{Q} . For example, to declare an SOS variable

$$p(x,y) = \begin{bmatrix} x \\ y \end{bmatrix}^T Q \begin{bmatrix} x \\ y \end{bmatrix}, \tag{3.2}$$

type

>> [Program8,p] = sossosvar(Program8,[x; y]);

where the second output argument is the name of the variable. In this example, the coefficient matrix

$$Q = \begin{bmatrix} \text{coeff_1 coeff_3} \\ \text{coeff_2 coeff_4} \end{bmatrix}$$
 (3.3)

will be created by the function. When this matrix is substituted into the expression for p(x, y), we obtain

$$p(x,y) = \text{coeff}_1 x^2 + (\text{coeff}_2 + \text{coeff}_3) xy + \text{coeff}_4 y^2,$$
 (3.4)

which is exactly what sossosvar returns:

```
>> p
p =
coeff_4*y^2+(coeff_2+coeff_3)*x*y+coeff_1*x^2
```

We would like to note that at first the coefficient matrix does not appear to be symmetric, especially because the number of decision variables (which seem to be independent) is the same as the number of entries in the coefficient matrix. However, some constraints are internally imposed by the semidefinite programming solver SeDuMi/SDPT3 (which are used by SOSTOOLS) on some of these decision variables, such that the solution matrix obtained by the solver will be symmetric. The primal formulation of a semidefinite program in SeDuMi/SDPT3 uses n^2 decision variables to represent an $n \times n$ positive semidefinite matrix, which is the reason why SOSTOOLS also uses n^2 decision variables for its $n \times n$ coefficient matrices.

SOSTOOLS includes a custom function findsos that will compute, if feasible, the sum of squares decomposition of a polynomial p(x) into the sum of m polynomials $f_i^2(x)$ as in (2.1), the Gram matrix \mathbb{Q} and vector of monomials \mathbb{Z} corresponding to (3.1). The function is called as shown below:

```
>> [Q,Z,f] = findsos(P);
```

where f is a vector of length m = rank(Q) containing the functions f_i . If the problem is infeasible then empty matrices are returned. This example is expanded upon in SOSDEMO1 in Chapter 4.

3.3.5 Matrix Variables

For many problems it may be necessary to construct matrices of polynomial or sum of squares polynomials decision variables, i.e. matrices whose elements are themselves polynomials or sum of squares polynomials with unknown coefficients. Such decision variables can be respectively declared using the sospolymatrixvar or the sossosmatrixvar function. The sospolymatrixvar or the sossosmatrixvar functions take three compulsory input arguments and an optional fourth symmetry argument. The first two arguments are of the same form as sospolyvar and sossosvar, the first being the sum of squares program, prog, and the second the vector of monomials Z(x). The third argument is a row vector specifying the dimension of the matrix. We now illustrate a few simple examples of the use of the sospolymatrixvar function. First a SOSP must be initialized:

```
>> syms x1 x2;
>> x = [x1 x2].';
>> prog = sosprogram(x);
```

We will now declare two matrices P and Q both of dimension 2×2 where the entries are real scalars, i.e. a degree 0 polynomial matrix. Furthermore we will add the constraint that Q must be symmetric:

```
>> [prog,P] = sospolymatrixvar(prog,monomials(x,0),[2 2]);
>> [prog,Q] = sospolymatrixvar(prog,monomials(x,0),[2 2],'symmetric');
>> P

P =
  [coeff_1, coeff_2]
  [coeff_3, coeff_4]

>> Q

Q =
  [coeff_5, coeff_6]
  [coeff_6, coeff_7]
```

To declare a symmetric matrix where the elements are homogenous quadratic polynomials the function sospolymatrixvar is called with the following arguments:

```
>> [prog,R] = sospolymatrixvar(prog,monomials(x,2),[2 2]);
>> R(1,1)
    ans =
    coeff_8*x1^2 + coeff_9*x1*x2 + coeff_10*x2^2
>> R(1,2)
    ans =
    coeff_11*x1^2 + coeff_12*x1*x2 + coeff_13*x2^2
>> R(2,1)
    ans
    coeff_11*x1^2 + coeff_12*x1*x2 + coeff_13*x2^2
>> R(2,2)
    ans =
    coeff_14*x1^2 + coeff_15*x1*x2 + coeff_16*x2^2
```

In the next section it will be shown how these matrix variables can be incorporated as constraints in sum of squares optimization problems.

3.3.6 Customized Variables

Occasionally, the user may wish to define a decision variable which is not included in the list of standard decision variable types. When using the multipoly polynomial format, this can be achieved using sosquadvar.

>> [Program9,p] = sosquadvar(Program9,Z1,Z2,m,n,option)

creates a variable of the form

$$P = (I_m \otimes Z_1(x))^T Q \ (I_n \otimes Z_2(y))$$
$$= \begin{bmatrix} Z_1(x) & & \\ & \ddots & \\ & Z_1(x) \end{bmatrix}^T Q \begin{bmatrix} Z_2(y) & & \\ & \ddots & \\ & Z_2(y) \end{bmatrix}$$

The matrix Q is the matrix of decision variables. The option specifies if the matrix Q should be constrained to be positive semidefinite or symmetric or neither. This class of variables encompasses existing classes of decision variables and is especially useful for positive kernel matrices. The inputs to sosquadvar are

- Z1 A column vector of monomials (pvar) to be multiplied on the left
- Z2 A column vector of monomials (pvar) to be multiplied on the right
- m a scalar indicating the row dimension of the output. If empty, it defaults to 1
- n a scalar indicating the column dimension of the output. If empty, it defaults to 1
- option 'pos' if Q should be a positive semidefinite matrix 'sym' if Q should be a symmetric matrix (note this may not result in P being symmetric). In order to use the positive or symmetric options, the length of the monomial vectors Z1 and Z2 should be identical. In addition, for this case, we require m=n.

To illustrate,

>> pvar x y z

creates a variable of the form

$$P = \begin{bmatrix} x \\ y \end{bmatrix}^T Q \begin{bmatrix} x & 0 \\ z & 0 \\ 0 & x \\ 0 & z \end{bmatrix}$$

with $Q \ge 0$ a positive semidefinite matrix.

Cellular Inputs and Outputs sosquadvar can also take cellular arguments in order to allow for variable structures where positivity is coupled between several polynomial decision variables.

>> [Program9,P]=sosquadvar(Program9,Z1c,Z2c,m,n,option)

In this case, we allow for a multipartite structure. Z1c and Z2c are cells of monomial column vectors. The number of cells in Z1c and Z2c need not be the same unless the 'pos' or 'sym' options

are used. Note that m and n are now expected to be vectors with length matching the number of cells in Z1c and Z2c, respectively and indicating the number of rows and columns to be output for each of the cells in Z1c and Z2c. The ouput in this case is a cellular structure, P, where $P\{i,j\} \in \mathbb{R}^{n_i \times n_j}$ has the form

$$P\{i, j\}(x, y) = (I_{m_i} \otimes Z1c\{i\}(x))^T Q_{ij}(I_{n_j} \otimes Z2c\{j\}(y))$$

where Q_{ij} is an dimension-appropriate block partition of the decision variable Q where the if the 'pos' option is selected, $Q \ge 0$. Note that this 'pos' option does **not** imply the sub-blocks Q_{ij} are positive semidefinite for $i \ne j$.

3.4 Adding Constraints

Sum of squares program constraints such as (2.3)–(2.4) are added to a sum of squares program using the functions soseq and sosineq.

3.4.1 Equality Constraints

For adding an equality constraint to a sum of squares program, you must use the function soseq. As an example, assume that p is an SOSP variable, then

>> Program9 = soseq(Program9,diff(p,x)-x^2);

will add the equality constraint

$$\frac{\partial p}{\partial x} - x^2 = 0 \tag{3.5}$$

to Program9.

3.4.2 Inequality Constraints

Inequality constraints are declared using the function sosineq, whose basic syntax is similar to soseq. For example, type

>> Program1 = sosineq(Program1,diff(p,x)-x^2);

to add the inequality constraint¹

$$\frac{\partial p}{\partial x} - x^2 \ge 0. \tag{3.6}$$

However, several differences do exist. In particular, a third argument can be given to sosineq to handle the following cases:

• When there is only one independent variable in the SOSP (i.e., if the polynomials are univariate), a third argument can be given to specify the range of independent variable for which the inequality constraint has to be satisfied. For instance, assume that p and Program2 are respectively univariate polynomial and univariate SOSP, then

We remind you that $\frac{\partial p}{\partial x} - x^2 \ge 0$ has to be interpreted as $\frac{\partial p}{\partial x} - x^2$ being a sum of squares. See the discussion in Section 1.1.

will add the constraint

$$\frac{\partial p}{\partial x} - x^2 \ge 0$$
, for $-1 \le x \le 2$ (3.7)

to the SOSP. See Sections 3.7 and 3.8 for application examples where this option is used.

• When the left side of the inequality is a high degree sparse polynomial (i.e., containing a few nonzero terms), it is computationally more efficient to impose the SOS condition using a reduced set of monomials (see [22]) in the Gram matrix form. This will result in a smaller size semidefinite program, which is easier to solve. By default, SOSTOOLS does not try to obtain this optimal reduced set of monomials, since this itself takes an additional amount of computational effort (however, SOSTOOLS always does some reasonably efficient and computationally cheap heuristics to reduce the set of monomials). The optimal reduced set of monomials will be computed and used only if a third argument 'sparse' is given to sosineq, as illustrated by the following command,

```
>> Program3 = sosineq(Program3,x^16+2*x^8*y^2+y^4,'sparse');
```

which tests whether or not $x^{16} + 2x^8y^2 + y^4$ is a sum of squares. See Section 3.4.3 for a discussion on exploiting sparsity.

• A special sparsity structure that can be easily handled is the multipartite structure. When a polynomial has this kind of structure, the optimal reduced set of monomials in $Z^T(x)QZ(x)$ can be obtained with a low computational effort. For this, however, it is necessary to give a third argument 'sparsemultipartite' to sosineq, as well as the partition of the independent variables which form the multipartite structure. As an example,

```
>> p = x1^4*y1^2+2*x1^2*x2^2*y1^2;
>> Program3 = sosineq(Program3,p,'sparsemultipartite',{[x1,x2],[y1]});
```

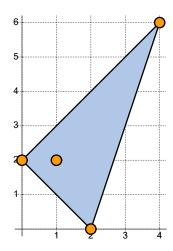
tests whether or not the multipartite (corresponding to partitioning the independent variables to $\{x_1, x_2\}$ and $\{y_1\}$) polynomial $x_1^4y_1^2 + 2x_1^2x_2^2y_1^2 + x_2^2y_1^2$ is a sum of squares. See Section 3.4.4 for a discussion on the multipartite structure.

NOTE: The function **sosineq** will accept matrix arguments in addition to scalar arguments. Matrix arguments are *not* treated element-wise inequalities. To avoid confusion it is suggested that **sosmatrixineq** is used when defining matrix inequalities.

3.4.3 Exploiting Sparsity

For a polynomial p(x), the complexity of computing the sum of squares decomposition $p(x) = \sum_i p_i^2(x)$ (or equivalently, $p(x) = Z(x)^T Q Z(x)$, where Z(x) is a vector of monomials — see [16] for details) depends on two factors: the number of variables and the degree of the polynomial. However when p(x) has special structural properties, the computation effort can be notably simplified through the reduction of the size of the semidefinite program, removal of degeneracies, and better numerical conditioning. Since the initial version of SOSTOOLS, Newton polytopes techniques have been available via the optional argument 'sparse' to the function sosineq.

The notion of sparseness for multivariate polynomials is stronger than the one commonly used for matrices. While in the matrix case this word usually means that many coefficients are zero, in the polynomial case the specific vanishing pattern is also taken into account. This idea is formalized by using the *Newton polytope* [28], defined as the convex hull of the set of exponents,



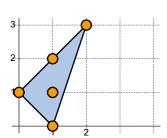


Figure 3.1: Newton polytope for the polynomial $p(x, y) = 4x^4y^6 + x^2 - xy^2 + y^2$ (left), and possible monomials in its SOS decomposition (right).

considered as vectors in \mathbb{R}^n . It was shown by Reznick in [22] that Z(x) need only contain monomials whose squared degrees are contained in the convex hull of the degrees of monomials in p(x). Consequently, for sparse p(x) the size of the vector Z(x) and matrix Q appearing in the sum of squares decomposition can be reduced which results in a decrease of the size of the semidefinite program.

Consider for example the polynomial $p(x,y) = 4x^4y^6 + x^2 - xy^2 + y^2$, taken from [18]. Its Newton polytope is a triangle, being the convex hull of the points (4,6), (2,0), (1,2), (2,0); see Figure 3.1. By the result mentioned above, we can always find a SOS decomposition that contains only the monomials (1,0), (0,1), (1,1), (1,2), (2,3). By exploiting sparsity, non-negativity of p(x,y) can thus be verified by solving a semidefinite program of size 5×5 with 13 constraints. On the other hand, when sparsity is not exploited, we need to solve a 11×11 semidefinite program with 32 constraints.

When using the argument 'sparse', SOSTOOLS takes any sparsity structure into account, and computes an appropriate set of monomials for the sum of squares decomposition to reduce the size of the semidefinite program as described in the above paragraph. To compute the set of monomials defined by the Newton polytope, SOSTOOLS computes the convex hull of a set of monomials either via:

- the native MATLAB command convhulln (which is based on the software QHULL), or
- the specialized external package CDD [8], developed by K. Fukuda.

The choice of the software to be used is determined by the content of the variable cdd defined in file cddpath.m. By default the variable cdd is set to be an empty string. This enables the use of convhulln. To use cdd, the location of the cdd executable file should be assigned to the variable cdd. Examples are given in commented code within the file cddpath.m.

Special care is taken with the case when the set of exponents has lower affine dimension than the number of variables (this case occurs for instance for homogeneous polynomials, where the sum of the degrees is equal to a constant), in which case a projection to a lower dimensional space is performed prior to the convex hull computation.

3.4.4 Multipartite Structure

In this section we concentrate on a particular structure of polynomials that appears frequently in robust control theory when considering, for instance, Lyapunov function analysis for linear systems with parametric uncertainty. For such a case, the indeterminates that appear in the Lyapunov conditions are Kronecker products of parameters (zeroth order and higher) and state variables (second order). This special structure should be taken into account when constructing the vector Z(x) used in the sum of squares decomposition $p(x) = Z(x)^T QZ(x)$. Let us first define what we mean by a multipartite polynomial.

A polynomial $p(x) \in \mathbb{R}[\mathbf{x}_1, \dots, \mathbf{x}_n]$ in $\sum_{i=1}^n m_i$ indeterminates, where $\mathbf{x}_i = [x_{i1}, \dots, x_{im_i}]$ given by

$$p(x) = \sum_{\alpha} c_{\alpha} \mathbf{x}_{1}^{\alpha_{1}} \mathbf{x}_{2}^{\alpha_{2}} \cdots \mathbf{x}_{n}^{\alpha_{n}}$$

is termed multipartite if for all $i \geq 2$, $\sum_{k=1}^{m_i} \alpha_{ik}$ is constant, i.e. the monomials in all but one partition are of homogeneous order. In other words, a multipartite polynomial is homogeneous when fixing any (n-1) blocks of variables, always including the first block.

This special structure of p(x) can be taken into account through its Newton polytope. It has been argued in an earlier section that when considering the SOS decomposition of a sparse polynomial (in which many of the coefficients c_{α} are zero), the nonzero monomials in $Z(x) = [\mathbf{x}^{\beta}]$ are the ones for which 2β belongs to the convex hull of the degrees α [22]. What distinguishes this case from the general one, is that the Newton polytope of p(x) is the Cartesian product of the individual Newton polytopes corresponding to the blocks of variables. Hence, the convex hull should only be computed for the individual α_i , which significantly reduces the complexity and avoids ill-conditioning in the computation of a degenerate convex hull in a higher dimensional space.

A specific kind of multipartite polynomials important in practice is the one that appears when considering sum of squares matrices. These are matrices with polynomial entries that are positive semi-definite for every value of the indeterminates. Suppose $S \in \mathbb{R}[\mathbf{x}]^{m \times m}$ is a symmetric matrix, and let $\mathbf{y} = [y_1, \dots, y_m]$ be new indeterminates. The matrix S is a sum of squares (SOS) matrix if the bipartite scalar polynomial $\mathbf{y}^T S \mathbf{y}$ is a sum of squares in $\mathbb{R}[\mathbf{x}, \mathbf{y}]$. For example, the matrix $S \in \mathbb{R}[x]^{2 \times 2}$ given by:

$$S = \left[\begin{array}{cc} x^2 - 2x + 2 & x \\ x & x^2 \end{array} \right]$$

is a SOS matrix, since

$$\mathbf{y}^{T} S \mathbf{y} = \begin{bmatrix} y_1 \\ xy_1 \\ y_2 \\ xy_2 \end{bmatrix}^{T} \begin{bmatrix} 2 & -1 & 0 & 1 \\ -1 & 1 & 0 & 0 \\ 0 & 0 & 0 & 0 \\ 1 & 0 & 0 & 1 \end{bmatrix} \begin{bmatrix} y_1 \\ xy_1 \\ y_2 \\ xy_2 \end{bmatrix}$$
$$= (y_1 + xy_2)^2 + (xy_1 - y_1)^2.$$

Note that SOS matrices for which n = 1, i.e. $S \in \mathbb{R}[x]^{m \times m}$, are positive semidefinite for all real x if and only if they are SOS matrices; this is because the resulting polynomial will be second order in \mathbf{y} and will only contain one variable x; the resulting positive semidefinite biform is always a sum of squares [5].

In this manner a SOS matrix in several variables can be converted to a SOS polynomial, whose decomposition is computed using semidefinite programming. Because of the bipartite structure,

only monomials in the form $x_i^k y_j$ will appear in the vector Z, as mentioned earlier. For example, the above sum of squares matrix can be verified as follows:

```
>> syms x y1 y2 real;
>> S = [x^2-2*x+2 , x ; x, x^2];
>> y = [y1 ; y2];
>> p = y' * S * y ;
>> prog = sosprogram([x,y1,y2]);
>> prog = sosineq(prog,p,'sparsemultipartite',{[x],[y1,y2]});
>> prog = sossolve(prog);
```

3.4.5 Matrix Inequality Constraints

The function **sosmatrixineq** allows users to specify polynomial matrix inequalities. Matrix inequality constraints are interpreted in SOSTOOLS as follows.

We recall that for a given symmetric matrix $M \in \mathbb{R}[\theta]^{r \times r}$ we say that $M \succeq 0$ if $y^T M(\theta) y \geq 0$ for all y, θ where $y = [y_1, \dots, y_r]^T$.

Alternatively, given a symmetric polynomial matrix $M \in \mathbb{R}[\theta]^{r \times r}$ we say that $M(\theta)$ is a sum of squares matrix if there exist a polynomial matrix $H(\theta) \in \mathbb{R}[\theta]^{s \times r}$ for some $s \in \mathbb{N}$ such that $M(\theta) = H^T(\theta)H(\theta)$. This is equivalent to $y^T M(\theta)y$ being a sum of squares in $\mathbb{R}[\theta, y]$, [11].

In SOSTOOLS both of the formulations mentioned above are available to the user and are declared using sosmatrixineq. For a polynomial matrix variable $M(\theta)$, it allows one to either define expressions such as $y^T M(\theta) y$ to be a sum of squares polynomial in $\mathbb{R}[y, \theta]$, or to directly constrain the matrix $M(\theta)$ to be a sum of squares polynomial matrix in $\mathbb{R}^{r \times r}[\theta]$.

Once a matrix variable $M(\theta)$ has been declared using sospolymatrixvar, we constrain $y^T M(\theta) y$ to be a sum of squares polynomial using sosmatrixineq as illustrated below.

```
>> syms theta1 theta2;
>> theta = [theta1, theta2];
>> prog = sosprogram(theta);
>> [prog,M] = sospolymatrixvar(prog,monomials(theta,0:2),[3,3],'symmetric');
>> prog = sosmatrixineq(prog,M,'quadraticMineq');
```

Note that the user does *not* declare the vector of indeterminates y as this is handled internally by SOSTOOLS. The naming convention used for the indeterminates is Mvar_i where the subscript i is used for indexing³. In order to save memory, the Mvar_i variables may be used with multiple inequalities, therefore i will never be greater than the dimension of the largest matrix inequality.

Some basic error checking has been included that ensures that the matrix argument being passed into sosmatrixineq is square and symmetric.

Else, one can ask for $M(\theta)$ to be sum of squares matrix in $\mathbb{R}^{r \times r}[\theta]$ using the following command:

```
>> prog = sosmatrixineq(prog,M,'Mineq');
```

A special case of polynomial matrix inequalities are Linear Matrix Inequalities (LMIs). An LMI corresponds to a degree zero polynomial matrix. The following example illustrates how

³For this reason Mvar should not be used as a variable name.

SOSTOOLS can be used as an LMI solver. Consider the LTI dynamical system

$$\frac{d}{dt}x(t) = Ax(t) \tag{3.8}$$

where $x(t) \in \mathbb{R}^n$. It is well known that (3.8) is asymptotically stable if and only if there exists a positive definite matrix $P \in \mathbb{R}^{n \times n}$ such that $A^T P + PA \prec 0$. The code below illustrates how this can be implemented in SOSTOOLS.

```
>> syms x;
>> G = rss(4,2,2);
>> A = G.a;
>> eps = 1e-6; I = eye(4);
>> prog = sosprogram(x);
>> [prog,P] = sospolymatrixvar(prog,monomials(x,0),[4,4],'symmetric');
>> prog = sosmatrixineq(prog,P-eps*I,'quadraticMineq');
>> deriv = A'*P+P*A;
>> prog = sosmatrixineq(prog,-deriv-eps*I,'quadraticMineq');
>> prog = sossolve(prog);
>> P = double(sosgetsol(prog,P));
>> A
A =
     -1.2083
               -0.6003
                           0.0488
                                    -0.2103
     -0.6003
               -1.6257
                           0.1917
                                     0.0031
                0.1917
                          -2.1235
      0.0488
                                    -1.0333
     -0.2103
                0.0031
                          -1.0333
                                    -1.6770
>> P
P =
     0.5612
              -0.1350
                          0.0190
                                   -0.0542
    -0.1350
               0.4675
                          0.0288
                                   -0.0003
     0.0190
               0.0288
                          0.4228
                                   -0.1768
    -0.0542
              -0.0003
                         -0.1768
                                    0.4984
```

NOTE: The custom function findsos (see example in Section 4.1) of SOSTOOLS is overloaded to accept matrix arguments. Let M be a given symmetric polynomial matrix of dimension $r \times r$. Calling findsos with the argument M will will return the Gram matrix Q, the vector of monomials Z and the decomposition H such that

$$M(x) = H^{T}(x)H(x) = (I_r \otimes Z(x))^{T}Q(I_r \otimes Z(x)),$$

where I_r denotes the r-dimensional identity matrix. In order to illustrate this functionality, consider the following code for which we extract the SOS matrix decomposition from a solution to a SOS program with matrix constraints.

```
>> syms x1 x2 x3;
>> x = [x1, x2, x3];
>> prog = sosprogram(x);
>> [prog,M] = sospolymatrixvar(prog,monomials(x,0:2),[3,3],'symmetric');
>> prog = sosmatrixineq(prog,M-(x1^2+x2^2+x3^2)*eye(3),'Mineq');
>> prog = sossolve(prog);
>> M = sosgetsol(prog,M);
>> [Q,Z,H] = findsos(M);
```

3.5 Setting an Objective Function

The function sossetobj is used to set an objective function in an optimization problem. The objective function has to be a linear function of the decision variables, and will be minimized by the solver. For instance, if a and b are symbolic decision variables in an SOSP named Program4, then

as the objective of Program4.

Sometimes you may want to minimize an objective function that contains one or more reserved variables coeff_nnn, which are created by sospolyvar or sossosvar. These variables are not individually available in the MATLAB workspace by default. You must give the argument 'wscoeff' to the corresponding sospolyvar or sossosvar call in order to have these variables available in the MATLAB workspace. This has been described in Section 2.3.2.

3.6 Calling Solver

A sum of squares program that has been completely defined can be solved using sossolve.m. If no options are specified, then, for example, to solve Program5, the command is called with just one argument:

```
>> Program5 = sossolve(Program5),
```

This function converts the SOSP into an equivalent SDP, calls the default semidefinite programming solver (SeDuMi), and converts the result given by the semidefinite programming solver back into a solution to the original SOSP.

3.6.1 Options

There are several options which can be used when calling sossolve. These options are specified in the options structure and passed to sossolve using the command

```
>> Program5 = sossolve(Program5, options);
```

Currently, the following options fields are available.

options.solver The default value for the solver is 'SeDuMi'. However, the user may specify other solvers by setting options.solver to one of the following strings.

- 'cdcs'
- 'sdpt3'
- 'csdp'
- 'sdpnal'
- 'sdpnalplus'
- 'sdpa'
- 'mosek'

Note that the conversion time to 'mosek' input format may be significant for large-scale problems.

options.params The user may pass a solver-specific parameter structure to any of the supported solvers using the fields of the structure options.params. For example, when specifying 'SeDuMi' in options.solver it is possible to define the tolerance by setting the field options.params.tol. SeDuMi is called by default with a tolerance of 1e-9. An example illustrating the a user-defined solver and its options is given in Section 4.10.

options.simplify Included with SOSTOOLS is the sospsimplify routine, which pre-processes the SDP as described in [25]. For some SOS programming problems, can significantly reduce the size of the resulting SDP. Note that the reductions in sospsimplify are similar to those in 'frlib'. To request sossolve to use the sospsimplify routine, the options.simplify field should be specified as follows.

```
>>options.simplify = 'on';
>>prog = sossolve(prog,options);
```

3.6.2 Output from sossolve

Typical output that you will get on your screen is shown in Figure 3.2. Several things deserve some explanation:

- Size indicates the size of the resulting SDP.
- Residual norm is the norm of numerical error in the solution.
- pinf=1 or dinf=1 indicate primal or dual infeasibility.
- numerr=1 gives a warning of numerical inaccuracy. This is usually accompanied by large Residual norm. On the other hand, numerr=2 is a sign of complete failure because of numerical problem.

```
Size: 10 5
SeDuMi 1.05 by Jos F. Sturm, 1998, 2001.
Alg = 2: xz-corrector, Step-Differentiation, theta = 0.250, beta = 0.500
eqs m = 5, order n = 9, dim = 13, blocks = 3
nnz(A) = 13 + 0, nnz(ADA) = 11, nnz(L) = 8
                          delta rate t/tP* t/tD*
 it:
         b*y
                   gap
                                                       feas cg cg
 0:
                7.00E+000 0.000
  1 : -3.03E+000 1.21E+000 0.000 0.1734 0.9026 0.9000
                                                       0.64 1 1
  2 : -4.00E+000 6.36E-003 0.000 0.0052 0.9990 0.9990
                                                       0.94 1 1
 3 : -4.00E+000 2.19E-004 0.000 0.0344 0.9900 0.9786
                                                       1.00 1 1
  4 : -4.00E+000 1.99E-005 0.234 0.0908 0.9459 0.9450
                                                       1.00 1 1
  5 : -4.00E+000 2.37E-006 0.000 0.1194 0.9198 0.9000
                                                       0.91 1 2
  6 : -4.00E+000 3.85E-007 0.000 0.1620 0.9095 0.9000
                                                       1.00 3 3
 7 : -4.00E+000 6.43E-008 0.000 0.1673 0.9000 0.9034
                                                       1.00 4 4
 8 : -4.00E+000 2.96E-009 0.103 0.0460 0.9900 0.9900
                                                       1.00 3 4
 9 : -4.00E+000 5.16E-010 0.000 0.1743 0.9025 0.9000
                                                       1.00 5 5
 10 : -4.00E+000 1.88E-011 0.327 0.0365 0.9900 0.9905
                                                       1.00 5 5
iter seconds digits
                         c*x
        0.4
              Inf -4.000000000e+000 -4.000000000e+000
|Ax-b| = 9.2e-011, [Ay-c]_+ = 1.1E-011, |x| = 9.2e+000, |y| = 6.8e+000
Max-norms: ||b||=2, ||c||=5,
Cholesky |add|=0, |skip|=1, ||L.L||=2.00001.
Residual norm: 9.2143e-011
      cpusec: 0.3900
        iter: 10
   feasratio: 1.0000
        pinf: 0
        dinf: 0
      numerr: 0
```

Figure 3.2: Output of SOSTOOLS (some is generated by SeDuMi).

3.7 Getting Solutions

After your sum of squares program has been solved, you can get the solutions to the program using sosgetsol.m. The function takes two arguments, where the first argument is the SOSP, and the second is a symbolic expression, which typically will be an SOSP variable. All decision variables in this expression will be substituted by the numerical values obtained as the solution to the corresponding SDP. Typing

```
>> SOLp1 = sosgetsol(Program6,p1);
```

where p1 is an polynomial variable, for example, will return in SOLp1 a polynomial with some numerical coefficients, which is obtained by substituting all decision variables in p1 by the numerical solution to the SOSP Problem6, provided this SOSP has been solved beforehand.

By default, all the numerical values returned by sosgetsol will have a five-digit presentation. If needed, this can be changed by giving the desired number of digits as the third argument to sosgetsol, such as

```
>> SOLp1 = sosgetsol(Program7,p1,12);
```

which will return the numerical solution with twelve digits. Note however, that this does not change the accuracy of the SDP solution, but only its presentation.

Chapter 4

Applications of Sum of Squares Programming

In this chapter we present some problems that can be solved using SOSTOOLS. The majority of the examples here are from [16], except when noted otherwise. Many more application examples and customized files will be included in the near future.

Note: For some of the problems here (in particular, copositivity and equality-constrained ones such as MAXCUT) the SDP formulations obtained by SOSTOOLS are not the most efficient ones, as the special structure of the resulting polynomials is not fully exploited in the current distribution. This will be incorporated in the next release of SOSTOOLS, whose development is already in progress.

4.1 Sum of Squares Test

As mentioned in Chapter 1, testing if a polynomial p(x) is nonnegative for all $x \in \mathbb{R}^n$ is a hard problem, but can be relaxed to the problem of checking if p(x) is an SOS. This can be solved using SOSTOOLS, by casting it as a feasibility problem.

SOSDEMO1:

Given a polynomial p(x), determine if

$$p(x) \ge 0 \tag{4.1}$$

is feasible

Notice that even though there are no explicit decision variables in this SOSP, we still need to solve a semidefinite programming problem to decide if the program is feasible or not.

The MATLAB code for solving this SOSP can be found in sosdemo1.m, shown in Figure 4.1, and sosdemo1p.m (using polynomial objects), where we consider $p(x) = 2x_1^4 + 2x_1^3x_2 - x_1^2x_2^2 + 5x_2^4$. Since the program is feasible, it follows that $p(x) \ge 0$.

In addition, SOSTOOLS provides a function named findsos to find an SOS decomposition of a polynomial p(x). This function returns the coefficient matrix Q and the monomial vector Z(x) which are used in the Gram matrix form. For the same polynomial as above, we may as well type

$$\gg$$
 [Q,Z] = findsos(p);

to find Q and Z(x) such that $p(x) = Z^{T}(x)QZ(x)$. If p(x) is not a sum of squares, the function will return empty $\mathbb Q$ and $\mathbb Z$.

For certain applications, it is particularly important to ensure that the SOS decomposition found numerically by SDP methods actually corresponds to a true solution, and is not the result of roundoff errors. This is specially true in the case of ill-conditioned problems, since SDP solvers can sometimes produce in this case unreliable results. There are several ways of doing this, for instance using backwards error analysis, or by computing rational solutions, that we can fully verify symbolically. Towards this end, we have incorporated an experimental option to round to rational numbers a candidate floating point SDP solution, in such a way to produce an exact SOS representation of the input polynomial (which should have integer or rational coefficients). The procedure will succeed if the computed solution is "well-centered," far away from the boundary of the feasible set; the details of the rounding procedure will be explained elsewhere.

Currently, this facility is available only through the customized function findsos, by giving an additional input argument 'rational'. On future releases, we may extend this to more general SOS program formulations. We illustrate its usage below. Running

```
>> syms x y;
>> p = 4*x^4*y^6+x^2-x*y^2+y^2;
>> [Q,Z]=findsos(p,'rational');
```

we obtain a rational sum of squares representation for p(x,y) given by

$$\begin{bmatrix} y \\ x \\ xy \\ xy^2 \\ x^2y^3 \end{bmatrix}^T \begin{bmatrix} 1 & 0 & -\frac{1}{2} & 0 & -1 \\ 0 & 1 & 0 & -\frac{2}{3} & 0 \\ -\frac{1}{2} & 0 & \frac{4}{3} & 0 & 0 \\ 0 & -\frac{2}{3} & 0 & 2 & 0 \\ -1 & 0 & 0 & 0 & 4 \end{bmatrix} \begin{bmatrix} y \\ x \\ xy \\ xy^2 \\ x^2y^3 \end{bmatrix},$$

where the matrix is given by the symbolic variable Q, and Z is the vector of monomials. When polynomial object is used, three output arguments should be given to findsos:

```
>> pvar x y;
>> p = 4*x^4*y^6+x^2-x*y^2+y^2;
>> [Q,Z,D]=findsos(p,'rational');
```

In this case, Q is a matrix of integers and D is a scalar integer. The variables are related via:

$$p(x,y) = \frac{1}{D}Z^{T}(x,y)QZ(x,y).$$

4.2 Lyapunov Function Search

The Lyapunov stability theorem (see e.g. [10]) has been a cornerstone of nonlinear system analysis for several decades. In principle, the theorem states that a system $\dot{x} = f(x)$ with equilibrium at the origin is stable if there exists a positive definite function V(x) such that the derivative of V(x) along the system trajectories is non-positive.

We will now show how to search for Lyapunov function using SOSTOOLS. Consider the system

$$\begin{bmatrix} \dot{x}_1 \\ \dot{x}_2 \\ \dot{x}_3 \end{bmatrix} = \begin{bmatrix} -x_1^3 - x_1 x_3^2 \\ -x_2 - x_1^2 x_2 \\ -x_3 - \frac{3x_3}{x_3^2 + 1} + 3x_1^2 x_3 \end{bmatrix},$$
(4.2)

```
\% SOSDEM01 --- Sum of Squares Test
% Section 4.1 of SOSTOOLS User's Manual
clear; echo on;
pvar x1 x2;
vartable = [x1, x2];
% First, initialize the sum of squares program
prog = sosprogram(vartable);  % No decision variables.
% Next, define the inequality
% p(x1,x2) >= 0
p = 2*x1^4 + 2*x1^3*x2 - x1^2*x2^2 + 5*x2^4;
prog = sosineq(prog,p);
% And call solver
solver_opt.solver = 'sedumi';
[prog,info] = sossolve(prog,solver_opt);
% If program is feasible, p(x1,x2) is an SOS.
echo off;
```

Figure 4.1: Sum of squares test - sosdemo1.m

with an equilibrium at the origin. Notice that the linearization of (4.2) has zero eigenvalue, and therefore cannot be used to analyze local stability of the equilibrium. Now assume that we are interested in a quadratic Lyapunov function V(x) for proving stability of the system. Then V(x) must satisfy

$$V - \epsilon (x_1^2 + x_2^2 + x_3^2) \ge 0,$$

$$-\frac{\partial V}{\partial x_1} \dot{x}_1 - \frac{\partial V}{\partial x_2} \dot{x}_2 - \frac{\partial V}{\partial x_3} \dot{x}_3 \ge 0.$$
(4.3)

The first inequality, with ϵ being any constant greater than zero, is needed to guarantee positive definiteness of V(x). However, notice that \dot{x}_3 is a rational function, and therefore (4.3) is not a valid SOSP constraint. But since $x_3^2 + 1 > 0$ for any x_3 , we can just reformulate (4.3) as

$$-\frac{\partial V}{\partial x_1}(x_3^2+1)\dot{x}_1 - \frac{\partial V}{\partial x_2}(x_3^2+1)\dot{x}_2 - \frac{\partial V}{\partial x_3}(x_3^2+1)\dot{x}_3 \ge 0.$$

Thus, we have the following SOSP (we choose $\epsilon = 1$):

SOSDEMO2:

Find a polynomial V(x), such that

$$V - (x_1^2 + x_2^2 + x_3^2) \ge 0, (4.4)$$

$$-\frac{\partial V}{\partial x_1}(x_3^2+1)\dot{x}_1 - \frac{\partial V}{\partial x_2}(x_3^2+1)\dot{x}_2 - \frac{\partial V}{\partial x_3}(x_3^2+1)\dot{x}_3 \ge 0. \tag{4.5}$$

The MATLAB code is available in sosdemo2.m (or sosdemo2p.m, when polynomial objects are used), and is also shown in Figure 4.2. The result given by SOSTOOLS is

$$V(x) = 5.5489x_1^2 + 4.1068x_2^2 + 1.7945x_3^2.$$

The function findlyap is provided by SOSTOOLS and can be used to compute a polynomial Lyapunov function for a dynamical system with polynomial vector field. This function take three arguments, where the first argument is the vector field of the system, the second argument is the ordering of the independent variables, and the third argument is the degree of the Lyapunov function. Thus, for example, to compute a quadratic Lyapunov function V(x) for the system

$$\dot{x}_1 = -x_1^3 + x_2,
\dot{x}_2 = -x_1 - x_2,$$

type

>> syms x1 x2;

>> $V = findlyap([-x1^3+x2; -x1-x2], [x1; x2], 2)$

If no such Lyapunov function exists, the function will return an empty V.

4.3 Global and Constrained Optimization

Consider the problem of finding a lower bound for the global minimum of a function f(x), $x \in \mathbb{R}^n$. This problem is addressed in [26], where an SOS-based approach was first used. A relaxation

```
% SOSDEMO2 --- Lyapunov Function Search
% Section 4.2 of SOSTOOLS User's Manual
clear; echo on;
pvar x1 x2 x3;
vars = [x1; x2; x3];
% Constructing the vector field dx/dt = f
f = [(-x1^3-x1*x3^2)*(x3^2+1);
   (-x2-x1^2*x2)*(x3^2+1);
   (-x3+3*x1^2*x3)*(x3^2+1)-3*x3;
% First, initialize the sum of squares program
prog = sosprogram(vars);
% The Lyapunov function V(x):
[prog,V] = sospolyvar(prog,[x1^2; x2^2; x3^2],'wscoeff');
% Next, define SOSP constraints
% Constraint 1 : V(x) - (x1^2 + x2^2 + x3^2) >= 0
prog = sosineq(prog,V-(x1^2+x2^2+x3^2));
% Constraint 2: -dV/dx*(x3^2+1)*f >= 0
expr = -(diff(V,x1)*f(1)+diff(V,x2)*f(2)+diff(V,x3)*f(3));
prog = sosineq(prog,expr);
% And call solver
solver_opt.solver = 'sedumi';
prog = sossolve(prog,solver_opt);
% Finally, get solution
SOLV = sosgetsol(prog,V)
echo off;
```

Figure 4.2: Lyapunov function search - sosdemo2.m

method can be formulated as follows. Suppose that there exists a scalar γ such that

$$f(x) - \gamma \ge 0$$
 (is an SOS),

then we know that $f(x) \geq \gamma$, for every $x \in \mathbb{R}^n$.

In this example we will use the Goldstein-Price test function [9], which is given by

$$f(x) = [1 + (x_1 + x_2 + 1)^2 (19 - 14x_1 + 3x_1^2 - 14x_2 + 6x_1x_2 + 3x_2^2)]...$$

... $[30 + (2x_1 - 3x_2)^2 (18 - 32x_1 + 12x_1^2 + 48x_2 - 36x_1x_2 + 27x_2^2)].$

The SOSP for this problem is

SOSDEMO3:

Minimize $-\gamma$, such that

$$(f(x) - \gamma) \ge 0. \tag{4.6}$$

Figure 4.3 depicts the MATLAB code for this problem. The optimal value of γ , as given by SOSTOOLS, is

$$\gamma_{\rm opt} = 3.$$

This is in fact the global minimum of f(x), which is achieved at $x_1 = 0$, $x_2 = -1$.

The function findbound is provided by SOSTOOLS and can be used to find a global lower bound for a polynomial. This function takes just one argument, the polynomial to be minimized. The function will return a lower bound (which may possibly be $-\infty$), a vector with the variables of the polynomial, and, if an additional condition is satisfied (the dual solution has rank one), also a point where the bound is achieved. Thus, for example, to compute a global minimum for the polynomial:

$$F = (a^4 + 1)(b^4 + 1)(c^4 + 1)(d^4 + 1) + 2a + 3b + 4c + 5d,$$

you would type:

- >> syms a b c d;
- >> $F = (a^4+1)*(b^4+1)*(c^4+1)*(d^4+1) + 2*a + 3*b + 4*c + 5*d;$
- >> [bnd, vars, xopt] = findbound(F)

For this problem (a polynomial of total degree 16 in four variables), SOSTOOLS returns a certified lower bound (bnd=-7.759027) and also the corresponding optimal point in less than thirty seconds.

In the current version, findbound can also be used to compute bounds for constrained polynomial optimization problems of the form:

minimize
$$f(x)$$

subject to $g_i(x) \ge 0$, $i = 1, ..., M$
 $h_j(x) = 0$, $j = 1, ..., N$.

```
% SOSDEMO3 --- Bound on Global Extremum
% Section 4.3 of SOSTOOLS User's Manual
clear; echo on;
pvar x1 x2
dpvar gam;
vartable = [x1, x2];
% First, initialize the sum of squares program
prog = sosprogram(vartable);
% Declare decision variable gam too
prog = sosdecvar(prog,gam);
% Next, define SOSP constraints
% Constraint : r(x)*(f(x) - gam) >= 0
% f(x)  is the Goldstein-Price function
f1 = x1+x2+1;
f2 = 19-14*x1+3*x1^2-14*x2+6*x1*x2+3*x2^2;
f3 = 2*x1-3*x2;
f4 = 18-32*x1+12*x1^2+48*x2-36*x1*x2+27*x2^2;
f = (1+f1^2*f2)*(30+f3^2*f4);
prog = sosineq(prog,(f-gam));
% Set objective : maximize gam
prog = sossetobj(prog,-gam);
% And call solver
solver_opt.solver = 'sedumi';
prog = sossolve(prog,solver_opt);
% Finally, get solution
SOLgamma = sosgetsol(prog,gam)
echo off
```

Figure 4.3: Bound on global extremum - sosdemo3.m

A lower bound for f(x) can be computed using Positivstellensatz-based relaxations. Assume that there exists a set of sums of squares $\sigma_i(x)$'s, and a set of polynomials $\lambda_i(x)$'s, such that

$$f(x) - \gamma = \sigma_0(x) + \sum_j \lambda_j(x)h_j(x) + \sum_i \sigma_i(x)g_i(x) + \sum_{i_1,i_2} \sigma_{i_1,i_2}(x)g_{i_1}(x)g_{i_2}(x) + \cdots, \qquad (4.7)$$

then it follows that γ is a lower bound for the constrained optimization problem stated above. This specific kind of representation corresponds to Schmüdgen's theorem [24]. By maximizing γ , we can obtain a lower bound that becomes increasingly tighter as the degree of the expression (4.7) is increased.

As an example, consider the problem of minimizing $x_1 + x_2$, subject to $x_1 \ge 0$, $x_2 \ge 0.5$, $x_1^2 + x_2^2 = 1$, $x_2 - x_1^2 - 0.5 = 0$. A lower bound for this problem can be computed using SOSTOOLS as follows:

In the above command, degree is the desired degree for the expression (4.7). The function findbound will automatically form the products $g_{i_1}(x)g_{i_2}(x)$, $g_{i_1}(x)g_{i_2}(x)g_{i_3}(x)$ and so on; and then construct the sum of squares and polynomial multiplier $\sigma(x)$'s, $\lambda(x)$'s, such that the degree of the whole expression is no greater than degree. For this example, a lower bound of the optimization problem is gam= 1.3911 corresponding to the optimal solution $x_1 = 0.5682$, $x_2 = 0.8229$, which can be extracted from the output argument opt.

4.4 Matrix Copositivity

The matrix copositivity problem can be stated as follows:

```
Given a matrix J \in \mathbb{R}^{n \times n}, check if it is copositive, i.e. if y^T J y \geq 0 for all y \in \mathbb{R}^n, y_i \geq 0.
```

It is known that checking copositivity of a matrix is a co-NP complete problem. However, there exist computationally tractable relaxations for copositivity checking. One relaxation [16] is performed by writing $y_i = x_i^2$, and checking if

$$\left(\sum_{i=1}^{n} x_i^2\right)^m \begin{bmatrix} x_1^2 \\ \vdots \\ x_n^2 \end{bmatrix}^T J \begin{bmatrix} x_1^2 \\ \vdots \\ x_n^2 \end{bmatrix} \triangleq R(x)$$

$$(4.8)$$

is an SOS.

Now consider the matrix

$$J = \left[\begin{array}{ccccc} 1 & -1 & 1 & 1 & -1 \\ -1 & 1 & -1 & 1 & 1 \\ 1 & -1 & 1 & -1 & 1 \\ 1 & 1 & -1 & 1 & -1 \\ -1 & 1 & 1 & -1 & 1 \end{array} \right].$$

It is known that the matrix above is copositive. This will be proven using SOSTOOLS. For this purpose, we have the following SOSP.

SOSDEMO4:

Determine if

$$R(x) \ge 0,\tag{4.9}$$

is feasible, where R(x) is as in (4.8).

Choosing m=0 does not prove that J is copositive. However, DEMO4 is feasible for m=1, and therefore it proves that J is copositive. The MATLAB code that implements this is given in sosdemo4.m and shown in Figure 4.4.

4.5 Upper Bound of Structured Singular Value

Now we will show how SOSTOOLS can be used for computing upper bound of structured singular value μ , a crucial object in robust control theory (see e.g. [7, 15]). The following conditions can be derived from Proposition 8.25 of [7] and Theorem 6.1 of [16]. Given a matrix $M \in \mathbb{C}^{n \times n}$ and structured scalar uncertainties

$$\Delta = \operatorname{diag}(\delta_1, \delta_2, ..., \delta_n), \quad \delta_i \in \mathbb{C},$$

the structured singular value $\mu(M, \Delta)$ is less than γ , if there exists solutions $Q_i \geq 0 \in \mathbb{R}^{2n \times 2n}, T_i \in$ $\mathbb{R}^{2n\times 2n}$ and $r_{ij}\geq 0$ such that

$$-\sum_{i=1}^{n} Q_i(x)A_i(x) - \sum_{1 \le i \le j \le n} r_{ij}A_i(x)A_j(x) + I(x) \ge 0,$$
(4.10)

where $x \in \mathbb{R}^{2n}$,

$$Q_i(x) = x^T Q_i x, (4.11)$$

$$I(x) = -\sum_{i=1}^{2n} x_i^2, (4.12)$$

$$A_i(x) = x^T A_i x, (4.13)$$

$$A_{i}(x) = x^{T} A_{i} x,$$

$$A_{i} = \begin{bmatrix} \operatorname{Re}(H_{i}) & -\operatorname{Im}(H_{i}) \\ \operatorname{Im}(H_{i}) & \operatorname{Re}(H_{i}) \end{bmatrix},$$

$$(4.13)$$

$$H_i = M^* e_i^* e_i M - \gamma^2 e_i^* e_i, (4.15)$$

and e_i is the *i*-th unit vector in \mathbb{C}^n .

Thus, the SOSP for this problem can be formulated as follows.

```
% SOSDEMO4 --- Matrix Copositivity
% Section 4.4 of SOSTOOLS User's Manual
clear; echo on;
pvar x1 x2 x3 x4 x5;
vartable = [x1; x2; x3; x4; x5];
% The matrix under consideration
J = [1 -1 1 1 -1;
  -1 1 -1 1 1;
   1 -1 1 -1 1;
   1 1 -1 1 -1;
  -1 1 1 -1 1];
\% First, initialize the sum of squares program
% Next, define SOSP constraints
% Constraint : r(x)*J(x) - p(x) = 0
J = [x1^2 x2^2 x3^2 x4^2 x5^2]*J*[x1^2; x2^2; x3^2; x4^2; x5^2];
r = x1^2 + x2^2 + x3^2 + x4^2 + x5^2;
prog = sosineq(prog,r*J);
% And call solver
solver_opt.solver = 'sedumi';
prog = sossolve(prog,solver_opt);
% If program is feasible, the matrix J is copositive.
echo off
```

Figure 4.4: Matrix copositivity - sosdemo4.m

4.6. MAX CUT 43

SOSDEMO5:

Choose a fixed value of γ . For I(x) and $A_i(x)$ as described in (4.12) – (4.15), find sums of squares

$$Q_i(x) = x^T Q_i x$$
, for $i = 1, ..., 2n$,
 $r_{ij} \geq 0$ (zero order SOS), for $1 \leq i < j \leq 2n$,

such that (4.10) is satisfied.

The optimal value of γ can be found for example by bisection. In sosdemo5.m (Figures 4.5–4.6), we consider the following M (from [15]):

$$M = UV^*, \qquad U = \begin{bmatrix} a & 0 \\ b & b \\ c & jc \\ d & f \end{bmatrix}, \qquad V = \begin{bmatrix} 0 & a \\ b & -b \\ c & -jc \\ -jf & -d \end{bmatrix},$$

with $a=\sqrt{2/\alpha}$, $b=c=1/\sqrt{\alpha}$, $d=-\sqrt{\beta/\alpha}$, $f=(1+j)\sqrt{1/(\alpha\beta)}$, $\alpha=3+\sqrt{3}$, $\beta=\sqrt{3}-1$. It is known that $\mu(M,\Delta)\approx 0.8723$. Using sosdemo5.m, we can prove that $\mu(M,\Delta)<0.8724$.

4.6 MAX CUT

We will next consider the MAX CUT problem. MAX CUT is the problem of partitioning nodes in a graph into two disjoint sets V_1 and V_2 , such that the weighted number of nodes that have an endpoint in V_1 and the other in V_2 is maximized. This can be formulated as a boolean optimization problem

$$\max_{x_i \in \{-1,1\}} \frac{1}{2} \sum_{i,j} w_{ij} (1 - x_i x_j),$$

or equivalently as a constrained optimization

$$\max_{x_i^2 = 1} f(x) \triangleq \max_{x_i^2 = 1} \frac{1}{2} \sum_{i,j} w_{ij} (1 - x_i x_j).$$

Here w_{ij} is the weight of edge connecting nodes i and j. For example we can take $w_{ij} = 0$ if nodes i and j are not connected, and $w_{ij} = 1$ if they are connected. If node i belongs to V_1 , then $x_i = 1$, and conversely $x_i = -1$ if node i is in V_2 .

A sufficient condition for $\max_{x_i^2=1} f(x) \leq \gamma$ is as follows. Assume that our graph contains n nodes. Given f(x) and γ , then $\max_{x_i^2=1} f(x) \leq \gamma$ if there exists sum of squares $p_1(x)$ and polynomials $p_2(x), ..., p_{n+1}(x)$ such that

$$p_1(x)(\gamma - f(x)) + \sum_{i=1}^{n} (p_{i+1}(x)(x_i^2 - 1)) - (\gamma - f(x))^2 \ge 0.$$
 (4.16)

This can be proved by a contradiction. Suppose there exists $x \in \{-1,1\}^n$ such that $f(x) > \gamma$. Then the first term in (4.16) will be negative, the terms under summation will be zero, and the last term will be negative. Thus we have a contradiction.

```
% SOSDEMO5 --- Upper bound for the structured singular value mu
% Section 4.5 of SOSTOOLS User's Manual
clear; echo on;
pvar x1 x2 x3 x4 x5 x6 x7 x8;
vartable = [x1; x2; x3; x4; x5; x6; x7; x8];
% The matrix under consideration
alpha = 3 + sqrt(3);
beta = sqrt(3) - 1;
a = sqrt(2/alpha);
b = 1/sqrt(alpha);
c = b;
d = -sqrt(beta/alpha);
f = (1 + i)*sqrt(1/(alpha*beta));
U = [a \ 0; b \ b; c \ i*c; d \ f];
V = [0 a; b -b; c -i*c; -i*f -d];
M = U*V';
% Constructing A(x)'s
gam = 0.8724;
Z = monomials(vartable,1);
for i = 1:4
   H = M(i,:)'*M(i,:) - (gam^2)*sparse(i,i,1,4,4,1);
   H = [real(H) -imag(H); imag(H) real(H)];
   A\{i\} = (Z.')*H*Z;
end
% Initialize the sum of squares program
prog = sosprogram(vartable);
% Define SOSP variables
% -- Q(x)'s -- : sums of squares
% Monomial vector: [x1; ... x8]
for i = 1:4
    [prog,Q{i}] = sossosvar(prog,Z);
end
```

Figure 4.5: Upper bound of structured singular value – sosdemo5.m, part 1 of 2.

4.6. MAX CUT 45

```
% -- r's -- : constant sum of squares
Z = monomials(vartable,0);
r = cell(4,4);
for i = 1:4
   for j = (i+1):4
       [prog,r{i,j}] = sossosvar(prog,Z,'wscoeff');
   end
end
% Next, define SOSP constraints
% Constraint : -sum(Qi(x)*Ai(x)) - sum(rij*Ai(x)*Aj(x)) + I(x) >= 0
expr = 0;
% Adding term
for i = 1:4
   expr = expr - A{i}*Q{i};
end
for i = 1:4
   for j = (i+1):4
       expr = expr - A{i}*A{j}*r{i,j};
   end
end
% Constant term: I(x) = -(x1^4 + ... + x8^4)
I = -(x1^4+x2^4+x3^4+x4^4+x5^4+x6^4+x7^4+x8^4);
expr = expr + I;
prog = sosineq(prog,expr);
% And call solver
solver_opt.solver = 'sedumi';
prog = sossolve(prog,solver_opt);
% If program is feasible, thus 0.8724 is an upper bound for mu.
echo off
```

Figure 4.6: Upper bound of structured singular value – sosdemo5.m, part 2 of 2.

For sosdemo6.m (see Figure 4.8), we consider the 5-cycle, i.e., a graph with 5 nodes and 5 edges forming a closed chain. The number of cut is given by

$$f(x) = 2.5 - 0.5x_1x_2 - 0.5x_2x_3 - 0.5x_3x_4 - 0.5x_4x_5 - 0.5x_5x_1.$$

$$(4.17)$$

Our SOSP is as follows.

SOSDEMO6:

Choose a fixed value of γ . For f(x) given in (4.17), find

sum of squares
$$p_1(x) = \begin{bmatrix} 1 \\ x \end{bmatrix}^T Q \begin{bmatrix} 1 \\ x \end{bmatrix}$$
 polynomials $p_{i+1}(x)$ of degree 2, for $i=1,...,n$

such that (4.16) is satisfied.

Using sosdemo6.m, we can show that $f(x) \leq 4$. Four is indeed the maximum cut for 5-cycle.

4.7 Chebyshev Polynomials

This example illustrates the sosineq range-specification option for univariate polynomials (see Section 2.4.2), and is based on a well-known extremal property of the Chebyshev polynomials. Consider the optimization problem:

SOSDEMO7:

Let $p_n(x)$ be a univariate polynomial of degree n, with γ being the coefficient of x^n .

Maximize γ , subject to:

$$|p_n(x)| \le 1, \quad \forall x \in [-1, 1].$$

The absolute value constraint can be easily rewritten using two inequalities, namely:

$$1 + p_n(x) \ge 0$$

 $1 - p_n(x) \ge 0$, $\forall x \in [-1, 1].$

The optimal solution is $\gamma^* = 2^{n-1}$, with $p_n^*(x) = \arccos(\cos nx)$ being the *n*-th Chebyshev polynomial of the first kind.

Using sosdemo7.m (shown in Figure 4.9), the problem can be easily solved for small values of n (say $n \le 13$), with SeDuMi aborting with numerical errors for larger values of n. This is due to the ill-conditioning of the problem (at least, when using the standard monomial basis).

4.8 Bounds in Probability

In this example we illustrate how the sums of squares programming machinery can be used to obtain bounds on the worst-case probability of an event, given some moment information on the

```
% SOSDEMO6 --- MAX CUT
% Section 4.6 of SOSTOOLS User's Manual
clear; echo on;
pvar x1 x2 x3 x4 x5;
vartable = [x1; x2; x3; x4; x5];
% Number of cuts
f = 2.5 - 0.5*x1*x2 - 0.5*x2*x3 - 0.5*x3*x4 - 0.5*x4*x5 - 0.5*x5*x1;
% Boolean constraints
bc{1} = x1^2 - 1;
bc{2} = x2^2 - 1;
bc{3} = x3^2 - 1;
bc{4} = x4^2 - 1;
bc{5} = x5^2 - 1;
% First, initialize the sum of squares program
prog = sosprogram(vartable);
% Then define SOSP variables
% -- p1(x) -- : sum of squares
% Monomial vector: 5 independent variables, degree <= 1
Z = monomials(vartable,[0 1]);
[prog,p{1}] = sossosvar(prog,Z);
% -- p2(x) \dots p6(x) : polynomials
% Monomial vector: 5 independent variables, degree <= 2
Z = monomials(vartable,0:2);
for i = 1:5
   [prog,p{1+i}] = sospolyvar(prog,Z);
end
% Next, define SOSP constraints
% Constraint : p1(x)*(gamma - f(x)) + p2(x)*bc1(x)
             + ... + p6(x)*bc5(x) - (gamma-f(x))^2 >= 0
gamma = 4;
```

Figure 4.7: MAX CUT - sosdemo6.m, part 1 of 2.

Figure 4.8: MAX CUT - sosdemo6.m, part 2 of 2.

distribution. We refer the reader to the work of Bertsimas and Popescu [2] for a detailed discussion of the general case, as well as references to earlier related work.

Consider an unknown arbitrary probability distribution q(x), with support in $x \in [0, 5]$. We know that its mean μ is equal to 1, and its standard deviation σ is equal to 1/2. The question is: what is the worst-case probability, over all feasible distributions, of a sample having $x \ge 4$?

Using the tools in [2], it can be shown that a bound on (or in this case, the optimal) worst case value can be found by solving the optimization problem:

```
SOSDEMO8: Minimize am_0 + bm_1 + cm_2, subject to \begin{cases} a + bx + cx^2 \ge 0, & \forall x \in [0, 5] \\ a + bx + cx^2 \ge 1, & \forall x \in [4, 5], \end{cases} where m_0 = 1, m_1 = \mu, and m_2 = \mu^2 + \sigma^2.
```

The optimization problem above is clearly an SOSP, and is implemented in sosdemo8.m (shown in Figure 4.10).

The optimal bound, computed from the optimization problem, is equal to 1/37, with the optimal polynomial being $a + bx + cx^2 = \left(\frac{12x-11}{37}\right)^2$. The worst case probability distribution is atomic:

$$q^*(x) = \frac{36}{37} \delta(x - \frac{11}{12}) + \frac{1}{37} \delta(x - 4).$$

All these values (actually, their floating point approximations) can be obtained from the numerical solution obtained using SOSTOOLS.

```
% SOSDEMO7s --- Chebyshev polynomials
% Section 4.7 of SOSTOOLS User's Manual
clear; echo on;
syms x gam;
% Degree of Chebyshev polynomial
ndeg = 8;
\% First, initialize the sum of squares program
prog = sosprogram([x],[gam]);
% Create the polynomial P
Z = monomials(x,[0:ndeg-1]);
[prog,P1] = sospolyvar(prog,Z);
P = P1 + gam * x^ndeg;
                             % The leading coeff of P is gam
% Imposing the inequalities
prog = sosineq(prog, 1 - P, [-1, 1]);
prog = sosineq(prog, 1 + P, [-1, 1]);
% And setting objective
prog = sossetobj(prog, -gam);
% Then solve the program
solver_opt.solver = 'sedumi';
prog = sossolve(prog,solver_opt);
% Finally, get solution
SOLV = sosgetsol(prog,P)
GAM = sosgetsol(prog,gam)
echo off
```

Figure 4.9: Chebyshev polynomials - sosdemo7s.m.

```
% SOSDEMO8s --- Bounds in Probability
% Section 4.8 of SOSTOOLS User's Manual
clear; echo on;
syms x a b c;
% The probability adds up to one.
mO = 1;
% Mean
m1 = 1;
% Variance
sig = 1/2;
% E(x^2)
m2 = sig^2+m1^2;
% Support of the random variable
R = [0,5];
% Event whose probability we want to bound
E = [4,5];
\% Constructing and solving the SOS program
prog = sosprogram([x],[a,b,c]);
P = a + b*x + c*x^2;
% Nonnegative on the support
prog = sosineq(prog,P,R);
% Greater than one on the event
prog = sosineq(prog,P-1,E);
% The bound
bnd = a * m0 + b * m1 + c * m2;
% Objective: minimize the bound
prog = sossetobj(prog, bnd) ;
solver_opt.solver = 'sedumi';
prog = sossolve(prog,solver_opt);
% Get solution
BND = sosgetsol(prog,bnd,16)
PP = sosgetsol(prog,P);
echo off;
```

Figure 4.10: Bounds in probability - sosdemo8s.m.

4.9 SOS Matrix Decomposition

This example illustrates how SOSTOOLS v3.00 can be used to determine if an $r \times r$ polynomial matrix P is an SOS matrix. Furthermore, if P is determined to be SOS then it is shown how the matrix decomposition $P(x) = H^T(x)H(x)$ can be computed.

SOSDEMO9:

Given a symmetric polynomial matrix $P \in \mathbb{R}[x]^{r \times r}$ determine if P is an SOS matrix and if so compute the polynomial matrix H(x) such that

$$P(x) = H^{T}(x)H(x). \tag{4.18}$$

The above feasibility problem is implemented in sosdemo9.m for the matrix

$$P(x) = \begin{bmatrix} x_1^4 + x_1^2 x_2^2 + x_1^2 x_3^2 & x_1 x_2 x_3^2 - x_1^3 x_2 - x_1 x_2 (x_2^2 + 2x_3^2) \\ x_1 x_2 x_3^2 - x_1^3 x_2 - x_1 x_2 (x_2^2 + 2x_3^2) & x_1^2 x_2^2 + x_2^2 x_3^2 + (x_2^2 + 2x_3^2)^2 \end{bmatrix}.$$

The code in Figure 4.10 can be used to compute a matrix decomposition. The findsos function returns the arguments Q, Z and Hsol such that

$$H(x) = (I_r \otimes Z(x))^T Q(I_r \otimes Z(x))$$

where I_r is the $r \times r$ identity matrix, Q is a positive semidefinite matrix and Z(x) is a vector of monomials.

```
% SOSDEMO9 --- Matrix SOS decomposition
% Section 4.9 of SOSTOOLS User's Manual
clear; echo on;
pvar x1 x2 x3;
vartable = [x1, x2, x3];
% First, initialize the sum of squares program
prog = sosprogram(vartable);  % No decision variables.
% Consider the following candidate sum of squares matrix P(x)
P = [x1^4+x1^2*x2^2+x1^2*x3^2 x1*x2*x3^2-x1^3*x2-x1*x2*(x2^2+2*x3^2);
    x1*x2*x3^2-x1^3*x2-x1*x2*(x2^2+2*x3^2) x1^2*x2^2+x2^2*x3^2+(x2^2+2*x3^2)^2;
% Test if P(x1,x2,x3) is an SOS matrix and return H so that P = H.'*H
solver_opt.solver = 'sedumi';
[Q,Z,H] = findsos(P,[],solver_opt);
% Verify that P - H'*H = 0 and P - kron(I,Z) *Q*kron(I,Z) = 0 to within
% numerical tolerance.
tol = 1e-8;
cleanpoly(P - H'*H ,tol)
cleanpoly(P- kron(eye(2),Z)'*Q*kron(eye(2),Z), tol)
% Verify that Q >=0
min(eig(Q))
% If program is feasible, P(x1,x2,x3) is an SOS matrix.
echo off;
```

Figure 4.11: Computing a SOS matrix decomposition - sosdemo9.m.

4.10 Set Containment

This example illustrates how SOSTOOLS v3.01 can be used to compute the entries of a polynomial matrix P such that it is an SOS matrix.

It has been shown in [31] that if the matrix P(x) given by

$$P(x) = \begin{bmatrix} \theta^2 - s(x)(\gamma - p(x)) & g_0(x) + g_1(x) \\ g_0(x) + g_1(x) & 1 \end{bmatrix}, \tag{4.19}$$

is an SOS matrix, then the following set containment holds:

$$\{x \in \mathbb{R}^2 | p(x) \le \gamma\} \subseteq \{x \in \mathbb{R}^2 | ((g_0(x) + g_1(x)) + \theta)(\theta - (g_0(x) + g_1(x))) \ge 0\}. \tag{4.20}$$

where given are p(x), a positive polynomial, $g_0 \in \mathbb{R}[x]$, and $\theta, \gamma > 0$ are positive scalars. If a polynomial $g_1(x)$ and SOS multiplier s(x) are found, then the set containment holds. This problem is a sum of squares feasability problem, the code for this demo is given in Figure 4.11.

SOSDEMO10:

Given $p(x) \in \mathbb{R}[x]$, $g_0(x) \in \mathbb{R}[x]$, $\theta \in \mathbb{R}$, $\gamma \in \mathbb{R}$, find

polynomial $g_1(x) \in \mathbb{R}[x]$ Sum of Squares s(x)

such that (4.19) is a sum of squares matrix.

The feasibility test above is formulated and solved in sosdemo10.m for $p(x) = x_1^2 + x_2^2$, $\gamma = \theta = 1$ and $g_0 = 2x_1$, a sum of squares variable s(x) of degree 4 and a polynomial variable $g_1(x)$ containing monomials of degrees 2 and 3. This example illustrates the use of function sosineq having a matrix as an input argument.

```
% SOSDEM010 --- Set containment
% Section 4.10 of SOSTOOLS User's Manual
clear; echo on;
pvar x1 x2;
vartable = [x1 x2];
eps = 1e-6;
\% This is the problem data
p = x1^2+x2^2;
gamma = 1;
g0 = [2 \ 0]*[x1;x2];
theta = 1;
% Initialize the sum of squares program
prog = sosprogram(vartable);
% The multiplier
Zmon = monomials(vartable,0:4);
[prog,s] = sospolymatrixvar(prog,Zmon,[1 1]);
% Term to be added to g0
Zmon = monomials(vartable,2:3);
[prog,g1] = sospolymatrixvar(prog,Zmon,[1 1]);
% The expression to satisfy the set containment
Sc = [theta^2-s*(gamma-p) g0+g1; g0+g1 1];
prog = sosmatrixineq(prog,Sc-eps*eye(2));
solver_opt.solver = 'sedumi';
prog = sossolve(prog,solver_opt);
s = sosgetsol(prog,s);
g1 = sosgetsol(prog,g1);
% Display function g1 after removing small coefficients
cleanpoly(g1,1e-4)
% If program is feasible, { x |((g0+g1) + theta)(theta - (g0+g1)) >= 0 } contains { x | p <= gamma }
echo off;
```

Figure 4.12: Set containment - sosdemo10.m.

Chapter 5

Interfaces to Additional Packages

The following packages have been written by researchers to extend the functionality of SOSTOOLS. Below is a brief description of these packages and instructions on how to install them. Please refer to their official documentation for the full details. For technical queries please contact the relevant authors.

5.1 INTSOSTOOLS

The INTSOSTOOLS package (available from https://github.com/gvalmorbida/INTSOSTOOLS) is a plug-in for SOSTOOLS for the formulation of optimization problems subject to one-dimensional integral inequalities such as

maximize
$$\lambda$$
 subject to $\int_0^1 (f(\theta, u(\theta)) - \lambda) d\theta \ge 0.$ (5.1)

For polynomial problem data, these optimization problems can be solved using semidefinite programming via SOSTOOLS. The functionalities of the package and examples are detailed in [30].

5.2 frlib

The frlib package [19] (available from https://github.com/frankpermenter/frlib) provides a pre-processing step that performs a facial reduction on the positive semidefinite cone in order to produce a simplified SDP. Typically finding the appropriate face (that contains the feasible set) of the cone to optimize over is itself an SDP, moreover it is often too expensive to actually solve this SDP as a pre-processing step. However frlib provides a method that optimizes over a specific approximation of the cone that leads to a subset of faces that can be optimized over. Currently the approximations available are non-negative diagonal (\mathcal{D}^n) and diagonally dominant ($\mathcal{D}\mathcal{D}^n$) approximations, where

$$\mathcal{D}^n := \{ Q \in \mathbb{S}^n \mid Q_{ii} \ge 0, \ Q_{ij} = 0 \text{ if } i \ne j \}$$

and

$$\mathcal{D}\mathcal{D}^n := \left\{ Q \in \mathbb{S}^n \mid Q_{ii} \ge \sum_{j \ne i}^n |Q_{ij}| \right\}.$$

approximate the cone of $n \times n$ positive semidefinite matrices. It can be shown that $\mathcal{D}^n \subset \mathcal{D}\mathcal{D}^n$.

5.2.1 Example code

In order to invoke a call to frlib the options command must be used as illustrated in the code segment below. The user must choose whether to use the \mathcal{D}^n or $\mathcal{D}\mathcal{D}^n$ approximation of the positive semidefinite cone using the code options.frlib.approx = x where x is either 'd' or 'dd'. Additionally it can be specified whether or not to use a QR decomposition in the numerical implementation. The code below selects the $\mathcal{D}\mathcal{D}^n$ approximation, a QR decomposition, and sets the solver as SeDuMi:

```
>>options.frlib.approx = 'dd';
>>options.frlib.useQR = 1;
>>options.solver = 'sedumi';
>>prog = sossolve(prog,options);
```

The output shown below indicates that frlib has found a reduction and the solver has been called.

5.2. FRLIB 57

```
Using frlib toolbox for additional pre-processing...
frlib: reductions found!
 Dim PSD constraint(s) (original): 3 13
 Dim PSD constraint(s) (reduced):
 SeDuMi 1.32 by AdvOL, 2005-2008 and Jos F. Sturm, 1998-2003.
Alg = 2: xz-corrector, Adaptive Step-Differentiation, theta = 0.250, beta = 0.500
Put 3 free variables in a quadratic cone
eqs m = 44, order n = 16, dim = 114, blocks = 4
nnz(A) = 76 + 0, nnz(ADA) = 1540, nnz(L) = 792
       b*v
                  gap
                         delta rate t/tP* t/tD*
                                                     feas cg cg prec
   0 :
                  1.92E+00 0.000
  1:
      2.94E+00 3.97E-01 0.000 0.2072 0.9000 0.9000 -0.87 1 1 3.1E+00
      1.84E+00 7.36E-02 0.000 0.1856 0.9000 0.9000 0.10 1 1 9.1E-01
  3: 4.99E-02 1.48E-03 0.000 0.0200 0.9900 0.9900 0.78 1 1 2.0E-02
  4: 4.15E-04 1.23E-05 0.000 0.0083 0.9990 0.9990 1.00 1 1 1.7E-04
       3.45E-06 1.02E-07 0.000 0.0083 0.9990 0.9990 1.00 1 1 1.4E-06
  5:
       2.86E-08 3.71E-10 0.000 0.0036 0.9990 0.9990 1.00 1 1 6.4E-09
iter seconds digits
                        C*X
                                          b*y
              Inf 0.000000000e+00 2.8644510334e-08
        0.2
|Ax-b| =
        2.0e-09, [Ay-c]_+ = 1.1E-09, |x| = 4.2e+01, |y| = 2.6e-08
Detailed timing (sec)
  Pre
               IPM
                           Post
1.365E-01
            1.969E-01
                        4.535E-02
Max-norms: ||b||=1, ||c||=0,
Cholesky |add|=0, |skip|=0, ||L.L||=7.95584.
Facial reduction applied using frlib: Primal and Dual solution available
```

Figure 5.1: SOSTOOLS output when using frlib - sosdemo2.m.

Chapter 6

Inside SOSTOOLS

In this chapter the data structures that underpin SOSTOOLS are described. The information in this section can help advanced users to manipulate the sosprogram structure in order to create additional functionality. It is assumed from this point on that the user has a strong working knowledge of the functions described in the previous chapter.

As described in Chapter 3 an SOSP is initialized using the command

```
>> syms x y z;
>> prog = sosprogram([x;y;z]);
```

The command above will initialize an empty SOSP called prog with variables x, y and z and returns the following structure:

```
>> prog
prog =
           var: [1x1 struct]
          expr: [1x1 struct]
      extravar: [1x1 struct]
     objective:
                [1x1 struct]
       solinfo:
      vartable:
                 '[x,y,z]'
   symvartable:
                 [3x1 sym]
        varmat:
                 Г٦
   decvartable:
                 '[]'
symdecvartable:
                  Γ٦
```

The various fields above are populated by the addition of new decision variables (polynomials and sum of squares polynomials), constraints (equality and inequality¹) and the inclusion of an objective function. The contents and structure of each of these fields will now be described and specifically related to the construction of the underlying SDP.

We will illustrate the program structure by constructing a typical sum of squares program that is similar to SOSDEMO2. The first fields to be populated are prog.symvartable and prog.vartable.² The following output will be seen:

¹Recall that the inequality $h(x) \ge 0$ is interpreted as h(x) having a sum of squares decomposition.

²It is assumed that the symbolic toolbox is being used.

Note that if the symbolic toolbox is not being used then the prog.symvartable field will not exist and prog.vartable (which is a character array) is used instead.

Next, a polynomial variable V in the monomials x^2, y^2, z^2 is declared using

```
>> [prog,V] = sospolyvar(prog,[x^2; y^2; z^2]);
```

which sets the field prog.var as follows:

```
>> prog.var

prog.var =

num: 1
  type: {'poly'}
    Z: {[3x3 double]}
    ZZ: {[3x3 double]}
    idx: {[1] [4]}
```

The field prog.var.num is an integer that gives the number of variables declared. In this case there is only one variable V, as such each of the remaining fields (excluding prog.var.idx) contains a single entry. As more variables are declared these fields will contain arrays where each element corresponds to exactly one variable. The type of variable, i.e. polynomial or sum of squares polynomial, is indicated by prog.var.type: for example an SOSP with two polynomials and a sum of squares polynomial variable would result in

```
>> prog.var.type
prog.var.type =
    'poly' 'poly' 'sos'
```

Returning to the example, recall that the polynomial V consists of three monomials x^2, y^2, z^2 with unknown coefficients. The field prog.var.Z is the monomial degree matrix whose entries are the monomial exponents. For a polynomial in n variables containing m monomials this matrix will have dimension $m \times n$. In this case V is clearly a 3×3 matrix with 2's on the diagonal. A more illuminating example is given below.

Note that by default this matrix is stored as a sparse matrix. Define the vector of monomials (without coefficients) that describes V by Z, i.e. $Z = [x^2, y^2, z^2]^T$. Further, define W to be the vector of pairwise different monomials of the entries of the matrix ZZ^T . The exponents of all such monomials are then stored in the degree matrix $\operatorname{prog.var.ZZ}$ where the rows corresponding to the unique set of monomials are ordered lexicographically. The field $\operatorname{prog.var.idx}$ contains indexing information that is required for constructing the SDP. We will expand upon this indexing further when describing the $\operatorname{prog.extravar}$ fields.

The next field of interest is prog.expr which is the primary field where SOSTOOLS stores the user's constraints. Continuing on with the example we see that there are two constraints in the programme and that both are sum of squares. This can be seen by inspecting prog.expr.num and prog.expr.type respectively.

```
>> prog.expr

prog.expr =

num: 2
  type: {'ineq', 'ineq'}
  At: {[3x3 double] [3x10 double]}
  b: {[3x1 double] [10x1 double]}
  Z: {[3x3 double] [10x3 double]}
```

Recall that the canonical primal SDP takes the form:

minimize
$$c^T x$$

s.t. $Ax = b$
 $x \in \mathcal{K}$ (6.1)

where K denotes the symmetric cone of positive semidefinite matrices. Here the two inequalities imposed in the SOSP are converted into their SDP primal form where the field prog.expr.At refers to the transposition of the matrix A in (6.1) and likewise prog.expr.b refers to the vector b in (6.1). Finally the field prog.expr.Z contains the matrices of monomial exponents corresponding to the two inequalities. These take exactly the same form as described above for the field prog.var.Z.

Thus far in the example we have not described the decision variables, i.e. the unknown polynomial coefficients. This will now be illustrated through the constraint $h(y,y,z) = V - (x^2 + y^2 + z^2) \ge 0$ where V contains only quadratic terms. This inequality is interpreted as a sum of squares inequality of the form

$$h(x,y,z) = \begin{bmatrix} x \\ y \\ z \end{bmatrix}^T Q \begin{bmatrix} x \\ y \\ z \end{bmatrix},$$

where the decision variable is the positive semidefinite matrix Q consisting of the coefficients of the polynomial $V - (x^2 + y^2 + z^2)$. Here the matrix Q is constrained to be of the form

$$Q = \begin{bmatrix} \text{coeff}_1 & 0 & 0\\ 0 & \text{coeff}_2 & 0\\ 0 & 0 & \text{coeff}_3 \end{bmatrix}$$
 (6.2)

and thus the decision variables are the three non-zero coefficients in Q. The decision variables can be seen through the prog.symdecvartable field

```
>> prog.symdecvartable
prog.symdecvartable =
    coeff_1
    coeff_2
    coeff_3
```

>> sym theta

In a similar manner prog.decvartable contains the same information but stored as a character array.

This particular example is an SOS feasibility problem (i.e. no objective function has been set). An objective function to be minimised can be set using the function sossetobj in which case the field prog.objective would contain the relevant data. Recall that for both an SDP and SOSP the objective function must be a linear function. SOSTOOLS will automatically set the weighting vector c in (6.1), this is exactly what is contained in prog.objective, while the x corresponds to the decision variables, i.e. the unknown polynomial coefficients in (6.2).

Many SOSPs may include matrix inequality constraints, that is constraints of the form $x^T M(\theta) x \geq 0$, or more accurately that the previous expression is a sum of squares polynomial in x and θ . When setting such constraints the user does not need to declare the independent variable vector x as this is handled internally by SOSTOOLS. The following code sets the matrix constraint:

```
>> [prog,M] = sospolymatrixvar(prog,monomials([theta],0:2),[3 3],'symmetric');
>> prog = sosmatrixineq(prog,M,'quadraticMineq');
which then populates the field prog.varmat.
>> prog.varmat

prog.varmat =

   vartable: '[Mvar_1,Mvar_2,Mvar_3]'
   symvartable: [3x1 sym]
   count: 3
```

Here prog.varmat.symvartable is the 3×1 vector of symbolic variables Mvar_1, Mvar_2, Mvar_3 which correspond to the independent variables x in the above example. The field prog.varmat.symvartable likewise contains a character array of the vector of variables, while prog.varmat.count indicates the number of variables used. Note that in order to save memory the variables Mvar_1 may be used with multiple inequalities.

There is one further field, prog.extravar which SOSTOOLS creates. This field has the following entries:

```
>>> prog.extravar

prog.extravar =

num: 2
    Z: {[3x3 double] [13x3 double]}
    ZZ: {[6x3 double] [52x3 double]}
    T: {[9x6 double] [169x52 double]}
    idx: {[4] [13] [182]}
```

At this point all the variables have been defined and both constraints and an objective function (if desired) have been set the SOSP is ready to be solved. This is done using the function

```
>> prog = sossolve(prog);
```

which calls the SDP solver and then converts the solution data back into SOSP form. However, the original SDP problem and solution data is stored by SOSTOOLS in the field prog.solinfo which contains the subfields:

```
>> prog.solinfo
prog.solinfo =
                   [181x1 double]
              у:
                   [58x1 double]
                   [181x1 double]
            RRx:
            RRy:
                  [181x1 double]
           info: [1x1 struct]
  solverOptions:
                   [1x1 struct]
                   [1x1 struct]
            var:
                   [1x1 struct]
       extravar:
         decvar:
                   [1x1 struct]
```

It is worth remembering that in general users do not need to know how to access, use or even interpret this data as all the polynomial variables can be accessed via the **sosgetsol** function. For example:

```
>> V = sosgetsol(prog,V)
V =
6.6582*x^2+4.5965y^2+2.0747*z^2
```

However there may be occasions when the user would like the specific sum of squares decomposition, or indeed the SDP form of the solution. Before describing how this is done, we explain what each

field in prog.solinfo contains. Recall that the dual canonical form of an SDP takes the form

$$\begin{array}{ll}
\text{maximize} & b^T y \\
\text{s.t.} & c - A^T y \in \mathcal{K}.
\end{array}$$
(6.3)

Intuitively prog.solinfo.x and prog.solinfo.y contain the primal and dual decision variables x and y respectively. Note, however, that prog.solinfo.x and prog.solinfo.y contain the solution vectors to the whole SDP which will typically be a concatenation of multiple smaller SDPs for each constraint. For the SOSDEMO2 example the field prog.solinfo.x will contain not only the coefficients to the polynomial V but also the coefficients of the positive semidefinite matrix corresponding to the negativity of the derivative condition. The matrix coefficients are stored in vectorized form. To extract the coefficients of V directly one can use the field prog.solinfo.var.primal:

>> prog.solinfo.var.primal{:}

ans =

6.6582

4.5965

2.0747

Clearly these are verified as the coefficients of V as given above. For the case where there are multiple variables prog.solinfo.var.primal will return an array of vectors. The dual variables, y from (6.3), can be accessed in much the same way using prog.solinfo.var.dual. Indeed it is the field prog.var.idx and prog.extravar.idx that were alluded to earlier that extract the relevant coefficients for each of the polynomial decision variables.

In certain instances it may be desirable to obtain the sum of squares decomposition in order to certify a solution. For example, one may wish to see the sum of squares decomposition, the vector $Z_i(x)$ and positive semidefinite matrix Q_i , of the constraint

$$-\frac{\partial V}{\partial x_1}(x_3^2+1)\dot{x}_1 - \frac{\partial V}{\partial x_2}(x_3^2+1)\dot{x}_2 - \frac{\partial V}{\partial x_3}(x_3^2+1)\dot{x}_3 \ge 0.$$

This is achieved using the prog.solinfo.extravar.primal field. The prog.solinfo.extravar field has the following structure:

>> prog.solinfo.extravar

ans =

```
primal: {[3x3 double] [13x13 double]}
double: {[3x3 double] [13x13 double]}
```

The derivative condition was the second constraint to be set so in order to obtain the corresponding Q_i the following command is used:

```
>> Q2 = prog.solinfo.extravar.primal{2};
```

In this example Q2 is a 13×13 matrix which we will omit due to space constraints. The matrix Q_1 corresponding to the first constraint is:

```
>> Q1 = prog.solinfo.extravar.primal{1}
   Q1 =
      5.6852
              0.0000
                       0.0000
      0.0000
              3.5965
                       0.0000
      0.0000
              0.0000
                       1.0747
and the corresponding vector of monomials, Z_1(x,y,z) is obtained using
   >> Z1 = mysympower([x,y,z],prog.extravar.Z{1})
   Z1 =
      X
      У
```

which proves that $Z_1^T(x, y, z)Q_1Z_1(x, y, z) = V(x, y, z) - (x^2 + y^2 + z^2) \ge 0$.

In this example, as we mentioned earlier, there is no objective function to minimise. However, for SOSPs that do contain an objective function the field prog.solinfo.decvar returns both the primal solution c^Tx corresponding to (6.1) and the dual solution b^Ty corresponding to (6.3).

The numerical information regarding the solution as returned from the SDP solver is stored in the field prog.solinfo.info. The exact information stored is dependent upon which of the solvers is used. However the typical information returned is displayed in Figure 3.2.

The fields prog.solinfo.RRx and prog.solinfo.RRy are populated with the complete solution of the SDP. The elements of the fields prog.solinfo.decvar.primal, prog.solinfo.extravar.primal, and prog.solinfo.decvar.dual, prog.solinfo.extravar.dual, are actually computed by extracting and rearranging the entries of prog.solinfo.RRx and prog.solinfo.RRy.

The used solver and its parameters are stored in the fields prog.solinfo.solverOptions.solver and prog.solinfo.solverOptions.params.

The notation RRx and RRy is due to the fact that they receive the values of RRx, $RR(c-A^Ty)$ where x and y are the primal and the dual solutions computed by the solver. The matrix RR is a permutation matrix used to rearrange the input data for the solver. This is required because the solvers need to distinguish between decision variables which are on the cone of positive semi-definite matrices and other decision variables. With the permutation matrices RR, this arrangement of decision variables previous to the call to the SDP solver is transparent to the user of SOSTOOLS.

Chapter 7

List of Functions

```
% SOSTOOLS --- Sum of Squares Toolbox
% Version 4.00, 14 September 2021.
% Monomial vectors construction:
% MONOMIALS
               --- Construct a vector of monomials with prespecified
                    degrees.
% MPMONOMIALS ---
                    Construct a vector of multipartite monomials with
%
                    prespecified degrees.
% General purpose sum of squares program (SOSP) solver:
% SOSPROGRAM
                    --- Initialize a new SOSP.
% SOSDECVAR
                         Declare new decision variables in an SOSP.
% SOSPOLYVAR
                    --- Declare a new polynomial variable in an SOSP.
% SOSSOSVAR
                    --- Declare a new sum of squares variable in an SOSP.
% SOSPOLYMATRIXVAR ---
                         Declare a new matrix of polynomial variables in an SOSP.
% SOSSOSMATRIXVAR
                         Declare a new matrix of sum of squares polynomial
                         variables in an SOSP.
% SOSPOSMATR
                    --- Declare a new positive semidefinite matrix variable in an SOSP
% SOSPOSMATRVAR
                    --- Declare a new symbolic positive semidefinite matrix
                         variable in an SOSP
%
% SOSQUADVAR
                    --- Declare a polynomial/SOS decision variable
%
                         with customized structure.
% SOSEQ
                    --- Add a new equality constraint to an SOSP.
% SOSINEQ
                         Add a new inequality constraint to an SOSP.
  SOSMATRIXINEQ
                    --- Add a new matrix inequality constraint to an SOSP.
% SOSSETOBJ
                         Set the objective function of an SOSP.
                    --- Solve an SOSP.
% SOSSOLVE
                    --- Get the solution from a solved SOSP.
% SOSGETSOL
% Customized functions:
% FINDSOS
             --- Find a sum of squares decomposition of a given polynomial
%
                  or a given polynomial matrix.
% FINDLYAP
             --- Find a Lyapunov function for a dynamical system.
% FINDBOUND ---
                  Find a global/constrained lower bound for a polynomial.
```

```
% Demos:
% Demos:
% SOSDEMO1 and SOSDEMO1S --- Sum of squares test.
% SOSDEMO2 and SOSDEMO2S --- Lyapunov function search.
% SOSDEMO3 and SOSDEMO3S --- Bound on global extremum.
% SOSDEMO4 and SOSDEMO4S --- Matrix copositivity.
% SOSDEMO5 and SOSDEMO5S --- Upper bound for the structured singular value mu.
% SOSDEMO6 and SOSDEMO6S --- MAX CUT.
% SOSDEMO7S --- Chebyshev polynomials.
% SOSDEMO8S --- Bound in probability.
% SOSDEMO9 and SOSDEMO9S --- Sum of squares matrix decomposition.
```

% SOSDEM010 and SOSDEM010S --- Set containment.

Bibliography

- [1] M. ApS. MOSEK optimization toolbox for MATLAB. User's Guide and Reference Manual, 2021.
- [2] D. Bertsimas and I. Popescu. Optimal inequalities probability: Α in INSEAD optimization approach. working available at convex paper, http://www.insead.edu/facultyresearch/tm/popescu/, 1999-2001.
- [3] B. Borchers. CSDP, A C library for semidefinite programming. *Optimization methods and Software*, 11(1-4):613–623, 1999.
- [4] S. Boyd and L. Vandenberghe. Convex Optimization. Cambridge University Press, 2004.
- [5] M.-D. Choi, T.-Y. Lam, and B. Reznick. Real zeros of positive semidefinite forms. I. *Mathematische Zeitschrift*, 171(1):1–26, 1980.
- [6] M. D. Choi, T. Y. Lam, and B. Reznick. Sum of squares of real polynomials. *Proceedings of Symposia in Pure Mathematics*, 58(2):103–126, 1995.
- [7] G. E. Dullerud and F. Paganini. A Course in Robust Control Theory: A Convex Approach. Springer-Verlag NY, 2000.
- [8] K. Fukuda. CDD/CDD+ reference manual, 2003. Institute for Operations Research, Swiss Federal Institute of Technology, Lausanne and Zürich, Switzerland. Program available at http://www.ifor.math.ethz.ch/staff/fukuda.
- [9] A. A. Goldstein and J. F. Price. On descent from local minima. *Mathematics of Computation*, 25:569–574, 1971.
- [10] H. K. Khalil. Nonlinear Systems. Prentice Hall, Inc., second edition, 1996.
- [11] M. Kojima. Sums of squares relaxations of polynomial semidefinite programs, research report b-397. Technical report, Dept. of Mathematical and Computing Science, Tokyo Institute of Technology, Tokyo, Japan, 2003.
- [12] J. B. Lasserre. Global optimization with polynomials and the problem of moments. SIAM J. Optim., 11(3):796–817, 2001.
- [13] a. K. F. M. Yamashita and M. Kojima. Implementation and evaluation of SDPA 6.0 (semidefinite programming algorithm 6.0). *Optimization Methods and Software*, 18(4):491–505, 2003.
- [14] Y. Nesterov. Squared functional systems and optimization problems. In J. Frenk, C. Roos, T. Terlaky, and S. Zhang, editors, *High Performance Optimization*, pages 405–440. Kluwer Academic Publishers, 2000.

70 BIBLIOGRAPHY

[15] A. Packard and J. C. Doyle. The complex structured singular value. *Automatica*, 29(1):71–109, 1993.

- [16] P. A. Parrilo. Structured Semidefinite Programs and Semialgebraic Geometry Methods in Robustness and Optimization. PhD thesis, California Institute of Technology, Pasadena, CA, 2000. Available at http://www.control.ethz.ch/~parrilo/pubs/index.html.
- [17] P. A. Parrilo. Semidefinite programming relaxations for semialgebraic problems. *Mathematical Programming Ser. B*, 96(2):293–320, 2003.
- [18] P. A. Parrilo and S. Lall. Semidefinite programming relaxations and algebraic optimization in Control. Lecture notes for the CDC 2003 workshop. Available at http://control.ee.ethz.ch/~parrilo/cdc03_workshop/., Dec. 2003.
- [19] F. Permenter and P. Parrilo. Partial facial reduction: Simplified, equivalent semidefinite programs via approximations of the positive semidefinite cone. https://arxiv.org/abs/1408.4685v2, 2014.
- [20] V. Powers and T. Wörmann. An algorithm for sums of squares of real polynomials. *Journal of Pure and Applied Linear Algebra*, 127:99–104, 1998.
- [21] A. Rantzer and P. A. Parrilo. On convexity in stabilization of nonlinear systems. In *Proceedings* of the 39th IEEE Conf. on Decision and Control, volume 3, pages 2942–2945, 2000.
- [22] B. Reznick. Extremal PSD forms with few terms. *Duke Mathematical Journal*, 45(2):363–374, 1978.
- [23] B. Reznick. Some concrete aspects of Hilbert's 17th problem. In *Contemporary Mathematics*, volume 253, pages 251–272. American Mathematical Society, 2000.
- [24] K. Schmüdgen. The k-moment problem for compact semialgebraic sets. Math.~Ann.,~289:203-206,~1991.
- [25] P. Seiler, Q. Zheng, and G. Balas. Simplification methods for sum-of-squares programs. arXiv preprint arXiv:1303.0714, 2013.
- [26] N. Z. Shor. Class of global minimum bounds of polynomial functions. *Cybernetics*, 23(6):731–734, 1987.
- [27] J. F. Sturm. Using SeDuMi 1.02, a MATLAB toolbox for optimization over symmetric cones. *Optimization Methods and Software*, 11–12:625–653, 1999. Available at http://fewcal.kub.nl/sturm/software/sedumi.html.
- [28] B. Sturmfels. Polynomial equations and convex polytopes. American Mathematical Monthly, 105(10):907–922, 1998.
- [29] K. C. Toh, R. H. Tütüncü, and M. J. Todd. SDPT3 a MATLAB software package for semidefinite-quadratic-linear programming. Available from http://www.math.nus.edu.sg/~mattohkc/sdpt3.html.
- [30] G. Valmorbida and A. Papachristodoulou. Introducing INTSOSTOOLS: A SOSTOOLS plugin for integral inequalities. In 2015 European Control Conference (ECC), pages 1231–1236, July 2015.

BIBLIOGRAPHY 71

[31] G. Valmorbida, S. Tarbouriech, and G. Garcia. Design of polynomial control laws for polynomial systems subject to actuator saturation. *IEEE Transactions on Automatic Control*, 58(7):1758–1770, July 2013.

- [32] L. Vandenberghe and S. Boyd. Semidefinite programming. SIAM Review, 38(1):49–95, 1996.
- [33] L. Yang, D. Sun, and K.-C. Toh. SDPNAL+: A majorized semismooth Newton-CG augmented Lagrangian method for semidefinite programming with nonnegative constraints. *Mathematical Programming Computation*, 7(3):331–366, 2015.
- [34] X.-Y. Zhao, D. Sun, and K.-C.Toh. A Newton-CG augmented Lagrangian method for semidefinite programming. SIAM Journal on Optimization, 20(4):1737–1765, 2010.